Church & Chapel Metal Artz, Inc. Church & Chapel Volumei2mi athmuch & a the

the & Other

atur

S'

achurcu

aturch & attapel E urch & Ehapel anni & Frither & Chanter & anapri anchurch & s annue acturen & actiapel Church & Chape Church & Chap

apel

u fiat

& artran

nurch &

ature

ch & a lapel

a traff

& argapet

chant

eturch & ethapel

3

a thatel

for not

.....

10

CHAPEL METAL

schurth & Oth

TETAL CRAFTSME

rhauel

PR-mapel

is othapel

atturett & attempt

web & What

New & Featured Products

Church & Chapel Metal Arts is a family owned and operated business, since 1933.

Church & Chapel offers complete line of supplies to the funeral home industry, including torchiere lamps, lecterns, kneelers, cremation urns, and many other products necessary to the delivery of funeral service. Included in this catalog are furniture and signage products manufactured in Church & Chapel's own plant. Their skilled craftsmen ensure the utmost in quality and attention to detail.


Personal attention to customers' needs is paramount at Church & Chapel. Because so many Church & Chapel products are made-to-order, many of these items are available in custome sizes, finishes and configurations.

To place an order, contact your local Church & Chapel representative.



The Comp-Directory System

This is the fastest, easiest way to display announcements. Print the announcement on your computer, then slip it into the frame for a distinguished display. Available in a wide variety of pedestal and wallmounted styles. (See pages 38-40)



Church & Chapel manufactures lamps in a wide variety of dignified styles. (see page 37)



Many of Church & Chapel's products are custommade in our own factory by artisans with years of experience.



Register Stands

Church & Chapel's selection of high-quality register stands is among the most complete in the industry. With their distinguished designs and exceptional craftsmanship, these register stands will reinforce that subtle feeling of dignity and quality that you wish for all your visitors, (See page 33)

New & Featured Products



Celebration of Life magnetic display board

The ideal way to display photos, notes and other memorabilia, to help families celebrate the life of the deceased. Magnetic mats quickly and securely hold items against display board. Available in a variety of sizes, colors and frame styles. (see page 42-43)



Illinois Prairie furniture collection

The Illinois Prairie features solid Oak Wood construction beautifully designed to compliment any Funeral Home. The Prairie Style Post gives this set a sophisticated unique look. Constructed of all Oak Wood with Bronze finished metal highlights. (see page 2-3)

Table of Contents

FURNITURE SETS2-27
Illinois Prairie
Regency
New Bostonian 6-7
Chicagoan8-9
Versailles
Williamsburg 12-13
Lord Baltimore 14-15
Dominican 16-17
Majestic
Imperial
Royal
Virtuoso
Criterion

OTHER FURNITURE 28-37

Casket Biers & Displays 28-29
Commemorative Displays 30
Contribution Boxes
Lecterns
Register Stands 33
Sound Systems
Wall Register Desks
Lamps & Accessories 36-37

DIRECTORIES 38-47

Comp-Directory System 38-40
Directory Options
Celebration of Life
Family Memories Display System . 44
Groove Boards

OTHER 48-64

Candles
Molded Pedestals & Urns 50
Floral Display Systems 51-53
Literature Racks
Seating Signs 55
Traffic & Vehicle Needs 56-58
Miscellaneous Needs 59
Necessities and Niceties
Jewish Service Needs61
Crucifixes & Rosaries62
Memorial Altar & Display Tray 63
Cemetery Needs

BODY HANDLING & PREP 65-69

Operating & Dressing Tables6	55
Trucks & Roller Systems	56
Mortuary Cots	57
Lifters & Transport Trucks67-6	59

Illinois Prairie



Chapel Set

This all Oak Wood Group is beautifully designed to compliment any Funeral Home. The Prairie Style Post gives this set a sophisticated unique look. Constructed of all Oak Wood with bronze finished metal highlights.

TORCHIERE LAMPS—CC 5238

All oak wood torchiere lamps have a 3-way mogul base socket and a 16" diameter Tiffany Shade. Overall height 69½".

REPLACEMENT TORCHIERE SHADES—CB 52

16" diameter at widest point.

FLAG STAND—CC 5254

Triangular open-face stand proudly accepts a folded flag. In solid Oak Wood finish, on matching Oak Wood Pedestal (not Shown).

LECTERN/REGISTER—CC 5242

Matching all Oak Wood Lecturn has 21" x 114" writing surface. Overall dimensions are: 53"H x 21/2"W x15/2"D. Reflector lamp is bronze finish with concealed wiring. Large open Storage Shelf for Minister's books, notes or extra cards and pages for guest book

CASKET BIER—CC 5247

The unique Prairie Style front panel and posts compliment the entire Chapel Set. 5" swivel casters assures easy move ment. Large $1\frac{1}{4}$ " Rubber Bumpers holds casket firmly. Measurements: 65"L x 25"W x 22"H.

Illinois Prairie



Devotional Set

PRAYER RAIL—CC 5727

Solid Oak construction. Padded foam upholstery on kneeler. Made with a sturdy metal frame.

Measuring a full 44" W x 31" H x 20"D.

CANDLESTICKS—CC 5229

Solid Oak Wood, complete with candle glass holder. Holds all standard candles. 51" overall height. Replacement Ruby candle holder available — model CB 53 for wax candles

or electric 8 ³/₄" x 4¹/₄". Electrification extra (*please specify*). CRUCIFIX—CC 5234

Solid Oak Cross with Bronze plated Corpus and INRI. Complete with adjustable tripod stand. Cross measures 17"W x 33"H.

CC 5234 Traditional Crucifix complete with Adjustable Stand

Also Available:

CC 5235	Risen Christ Crucifix complete with
	Adjustable Stand
CC 5236	Plain Cross complete with Adjustable Stand

CC 5237 Traditional Crucifix only, with attaching bracket. No Stand.

- *CC 5232* Risen Christ Crucifix only, with attaching bracket. No Stand.
- Plain Cross only, No Corpus, with attaching CC 5239 bracket. No Stand.

MASS CARD HOLDER—CC 5231, CC 5233

Mass Card Holder without Springs (shown) Top Tray has 1½" trim on 4 sides. Measures: 16" D x 20" W. Overall height: 45½". Tray has removable cross.

- CC 5231 Without springs
- CC 5233 With set of 2 springs

CONTRIBUTION BOX-CC 5251, CC 5252

Contribution Box with matching stand (not shown). All Oak Wood construction with three Plexiglass panels, rear door lock and key for easy access. Overall height: 431/2". Contribution Box with Stand

- CC 5251
- CC 5252 Oak Contribution Box only

PEDESTAL—*CB* 6836

Constructed of Solid Oak Wood. Turned & fluted to precision. 36" H x 12¹/₄" Dia. English Oak finish. Also available constructed in Maple Wood in White, Walnut, Burnt Maple or Cherry finish.

CB 6836-22 36" pedestal, English Oak finish

CB 6836-21 36" pedestal, Cherry finish

- CB 6836-27 36" pedestal, White
- CB 6836-20 36" pedestal, Walnut finish

CB 6836-25 36" pedestal, Burnt Maple finish

FLORAL VASE—CE HP 746

Ivory ceramic Floral Vase with Handles. Measures: 15"H x 12" diameter.

Regency



This all Cherry Wood Grouping is beautifully designed to compliment any Funeral Home. The intricately carved posts with Brass tipped feet give this set a sophisticated unique look.

TORCHIERE LAMPS—CC 838

Solid cherry wood torchiere lamps have a 3-way mogul base socket and a 16" diameter glass shade. Stand has Brass tipped feet. Overall height 69".

REPLACEMENT SHADES—CB 145

16" diameter at widest point. $2\frac{3}{4}$ " shank.

LECTERN/REGISTER—CC 842

Matching all Cherry Wood Lecturn features Queen Anne Style sturdy legs. Large Reflector Lamp is Bronze finish with concealed wiring. Storage compartment with door allows room for Extra Register books and other memorial products. Writing surface measures 25½"W x 15"D. Overall dimensions are: 52"H x 27"W x 20"D.

PLANT STAND—CC 816

Matching all Cherry Wood construction with brass tipped feet to blend with the overall design of the lamps. Measures 36"H x 12" diameter.

CASKET BIER—CC 847

The unique front panel and graceful posts compliment the entire group. 5" swivel casters assures easy movement. Large $1\frac{1}{4}$ " Rubber Bumpers holds casket firmly. Measurements: 65"L x 25"W x 22"H.

Regency



Devotional Set

PRAYER RAIL—CC 827

Constructed of Solid Cherry Wood. Large padded foam upholstery on kneeler. Measuring a full 44" W x $28\frac{1}{2}$ " H x 20"D.

CANDLESTICKS—CC 829

Solid Cherry Wood, complete with ruby glass holder. Holds all standard candles. 53 $\frac{3}{4}$ " overall height. Replacement Ruby glass available *CB FB-1* for wax candles *CB FB-2* for electric Electrification extra (*please specify*)

CRUCIFIX—CC 834

Solid Cherry Cross with Bronze plated Corpus and INRI. Complete with adjustable tripod stand. Cross measures 17"W x 33"H.

CC 834 Traditional Crucifix complete with Adjustable Stand

Also Available:

	CC	<i>834PC</i>	Plain	Cross	complete	with Ad	justable	Stand
--	----	--------------	-------	-------	----------	---------	----------	-------

CC 834RC Risen Christ Crucifix complete with Adjustable Stand

CC 837 Traditional Crucifix only, with attaching bracket. No Stand.

- *CC 832* Risen Christ Crucifix with attaching bracket. No Stand.
- CC 839 Plain Cross with attaching Bracket, No Stand.

MASS CARD HOLDER—CC 831, CC 833

Mass Card Holder without Springs (shown) Top Tray has $1\frac{1}{2}$ " trim on 4 sides. Measures: 20"W x 16" D. Overall height: $45\frac{1}{2}$ ". Tray has removable cross. Available with springs or plain.

CC 831 Without springs

CC 833 With set of 2 springs

CONTRIBUTION BOX—CC 851, CC 952

Contribution Box with matching stand. All Cherry Wood construction with Brass tipped feet. Contribution box features three Plexiglass panels with rear door lock and key for eay access. Overall height: 43½".

CC 851 Cherry Conrtibution Box with Stand

CC 952 Cherry Contribution Box only (not shown)

FLAG STAND—CC 854

Triangular open-face stand proudly accepts a folded flag. In solid Cherry Wood finish, on matching Cherry Wood Pedestal (not Shown).

New Bostonian



Chapel Set

TORCHIERE LAMPS—CC 938

Solid Cherry wood base and turned columns blended with Bronze finish metal holder. Glass measures 16" in diameter. 3–way mogul socket. Overall height 68³/₄". Cherry finish.

REPLACEMENT SHADES—CB 145

16" diameter at widest point. 2³/₄" shank-Nu Gold.

LECTERN—CC 942, CC 386

Matching turned solid Cherry posts to blend with the overall design of the Lamps and Casket Bier. Comes with plain design center. Card pockets are made large enough to accommodate the larger cards. Inside measurements are $4\frac{7}{6}$ " W x $\frac{3}{4}$ " D. Reflector lamp is all wood with the wiring concealed to come out at the bottom of the base. Has a shelf to hold extra books for the minister or speaker. Writing desk will accommodate $12\frac{12}{2}$ " D x $20\frac{14}{4}$ " W register book. Overall height is $52\frac{14}{4}$ ".

CC 942Cherry finishCC 386Message Board

CASKET BIER—CC 947

All Cherry wood construction throughout with turned Cherry posts and panels, decorative designs in center panel on one side, plain panel on other side. 5" swivel casters assures easy movement. Rubber protective bumpers. Measures 25" W x 65" L x 22" H. Cherry finish.

FLAG STAND—CC 954

Triangular open-face stand proudly accepts a folded flag. In Solid Cherry finish, on matching Cherry wood pedestal (*not shown*).

CANDLESTICK—CC 929

Shown with Pascal Conversion Kit (see page 48).

New Bostonian



Devotional Set

The Solid Cherry turned columns and bases finished in Cherry truly make a warm home setting. The metal holders are plated in Antique Bronze to blend with the natural wood.

PRAYER RAIL—CC 927

Solid Cherry construction. Padded foam upholstery on kneeler and arm rest. 40" W x 21" D x 30"H.

CANDLESTICKS—CC 929

Matching Cherry wood base and turned columns blended with Bronze finish metal holder complete with Ruby glass. Holds all standard candles. 53" overall height. Replacement Ruby glass candlestick holders available — model *CB FB-1* for wax candles, *CB FB-2* for electric (*see page 49*). Electrification extra (*please specify*).

CRUCIFIX—CC 934

Solid Cherry Cross with Bronze plated corpus. Complete with adjustable tripod stand. Cross measures 33" x 17". *CC 934* Crucifix, Cherry finish

Also Available:

CC 934RC Risen Christ Corpus, Cherry finish (*not shown*)

CC 934PC Plain Cross, Cherry finish (not shown)

CC 934PCB Plain Cross, Cherry finish, with attaching bracket, no tripod

MASS CARD HOLDER—CC 931, CC 933

Top tray has $1\frac{1}{2}$ " trim on four sides. Measures 16" x 20" overall by $46\frac{3}{4}$ " H. Features $40\frac{1}{2}$ " to top of tray. Removable cross. Available with springs or plain.

- *CC 931* Without springs, Cherry finish
- *CC 933* With set of 2 springs, Cherry finish

PEDESTAL—CB 6836

Constructed of Maple wood. Turned and fluted to precision. 36" H x 12¹/₄" Dia. Cherry Finish. Also available in White, Walnut, Burnt Maple, or English Oak finish.

- *CB* 6836-21 36" pedestal, Cherry finish
- *CB* 6836-27 36" pedestal, White
- *CB* 6836-20 36" pedestal, Walnut finish
- *CB* 6836-25 36" pedestal, Burnt Maple finish
- CD = 0000-20 S0 pedestal, Burlit Maple IIIIsh

CB 6836-22 36" pedestal, English Oak finish

CONTRIBUTION BOX—CC 951, CC 952

Contribution Box on Bostonian stand complete with sturdy all-Cherry construction. Stand features 3 sides, see-through Plexiglas with rear door lock and key for easy access. Cherry finish.

CC 951 Cherry Contribution Box w. stand *CC 952* Cherry Contribution Box only, for tabletop use, or for adapting to your stand

Chicagoan



TORCHIERE LAMPS—CC 685

Matching Oak wood base and turned columns blended with bronze finish metal holder. Glass measures $13\frac{1}{2}$ " in diameter. 3-way mogul socket. Overall height 66 $\frac{3}{4}$ " H. Solid English Oak.

REPLACEMENT SHADES—CB 9234

13½" diameter at widest point. 35/8" tapered shank-Nu Gold.

LECTERN—CC 687, CC 386

Matching turned solid Oak posts to blend with the overall design of the Lamps and Casket Bier. Comes with decorative grill work. Card pockets are made large enough to accommodate the larger cards. Inside measurements are 4%" W x %" D. Reflector lamp is bronze plated with the wiring concealed to come out at the bottom of the base. Has a shield to hold extra books for the minister or speaker. Writing desk measures 16" D x 20¼" W. Overall height is 53¼" H.

CC 687Solid Oak LecternCC 386Message Board

CASKET BIER—CC 686

All Oak wood construction throughout with turned Oak posts and panels, decorative grill work in center panel on one side, plain panel on other side. 5" swivel casters assures easy movement. Rubber protective bumpers. Measures 25" W x 65" L x 22"H. Solid English Oak.

PROTESTANT CROSS—CC 484PC, CC 484PCB

All solid Oak wood cross complete with tripod stand. *CC* 484PC Plain cross

CC 484PCB Plain cross with attaching bracket, no tripod stand

PEDESTAL—CB 6836

Constructed of Maple wood. Turned and fluted to precision. 36" H x 12¼" Dia. Painted in a rich white. Also available in Walnut, Burnt Maple Fruitwood, Cherry, or English Oak finish.

- CB 6836-27 36" pedestal, White
- CB 6836-20 36" pedestal, Walnut
- CB 6836-25 36" pedestal, Burnt Maple Fruitwood
- CB 6836-21 36" pedestal, Cherry
- CB 6836-22 36" pedestal, English Oak

Chicagoan



Devotional Set

The solid Oak turned columns and bases finished in rich English Oak truly make a warm home setting. The metal holders are plated in Antique Bronze to blend with the natural wood.

PRAYER RAIL—CC 680

Padded foam upholstery on kneeler and arm rest. 39¼" W x 19" D x 32½" H. Solid English Oak.

CANDLESTICKS—CC 681

Complete with Ruby glass. Holds all standard candles. Overall $53\frac{3}{4}$ " H. Solid English Oak. Replacement Ruby mortuary glasses available — model *CB FB-1* for wax candles, *CB FB-2* for electric (*see page 49*). Electrification extra (*please specify*).

MASS CARD HOLDER—CC 682, CC 683-SS

Top tray has $1\frac{1}{2}$ " trim on four sides. Measures 16" x 20"overall by $45\frac{1}{2}$ " H. Removable cross. Available with springsor plain.*CC 682*Without springs

CC 683-SS With set of 2 springs

TORCHIERE LAMPS—CC 685

Matching Oak wood base and turned columns blended with Bronze finish metal holder. Glass holder measures 13¹/₂" diameter. 3-way mogul socket. Overall height 66³/₄" H. Solid English Oak

REPLACEMENT SHADES—CB 9234

13½" diameter at widest point. 35%" tapered shank-Nu Gold.

CRUCIFIX—CC 484CX, CC 484RC

Solid English Oak cross with Bronze plated corpus. Complete with adjustable tripod stand. Cross measures 33" x 17". CC 484CX Crucifix CC 484RC Risen Christ Corpus (not shown)

FLAG STAND—CC 654

Triangular open-face stand proudly accepts a folded flag. In Solid Oak finish, on matching Oak wood pedestal.

Versailles



TORCHIERE LAMPS—CC 738

In classic design utilizing gently tapered hand-carved columns on a scalloped base. Hand blown Nu Gold glass supported on a Bronze top, 3-way mogul base sockets. Fruitwood.

REPLACEMENT GLASS REFLECTOR—CB 231

11" diameter at widest point. 4" shank.

LECTERN—CC 742, CC 744, CC 746

In a matching hand-carved design. Gracefully framed grill work beautifully reflects your entire chapel. Harmonizes with Bier and Prayer Rail. Complete with provincial card pockets. Optional pen and bulletin board.

- CC 742 Fruitwood
- *CC* 744 Pen with chain—Black with Gold
- CC 746 Announcement Board

CASKET BIER—CC 747

A wonderful blend of select solid Cherry wood construction. The hand-carved corner posts and panels, plus the decorative grill work on either side, create a superb furniture piece you will be proud to own. Rubber protective bumpers, silent easy-rolling 5" casters. Fruitwood.

ANNOUNCEMENT STAND—CC 755, CC 756

Matching stand with scalloped removable letter directory.Black felt. Overall height is 72"H. Directory20½" W x 28%" H. Fruitwood finish. (not shown)CC 755Announcement Stand completeCC 756Directory board-only (for wall mounting)

AA 20-300 recommended ³/4" Roman Art letters in free compartment box

Versailles



Devotional Set

PRAYER RAIL—CC 727

Detailed in French Provincial manner. Decorative grill work inserted over luxurious upholstery of your choice. Delicate hand carved frame with turned furniture legs. Thick foam padded upholstery on kneeler and handrail. 29" H x 38½" W x 16½" D with tip-proof support.

CANDLESTICKS/SANCTUARY LAMPS—CC 729

Carved, tapered columns set on scalloped furniture base. Unique all-in-one unit. 72 or 96 hour candles may be used in Ruby glass cylinders which fit the cut-out Bronze holders. 50" overall. Replacement Ruby mortuary glasses available — model *CB FB-1* for wax candles, *CB FB-2* for electric (*see page 49*). Electrification extra (*please specify*).

MASS CARD HOLDER—CC 731, CC 733

Hand carved and executed in the finest furniture tradition. Scalloped tray 21" x 16" centered with miniature cross. Optional springs hold approximately 200 cards in upright position.

CC 731	Fruitwood without springs
CC 733	Fruitwood, with set of 2 springs

CRUCIFIX—CC 734 CC 734 Cher

Cherry wood, scalloped edges with magnificent Bronze-plated corpora with telescoping tripod stand. Cross measures17"W x 33"H.

Also available:

CC 734 RCsame as above, but with Risen Christ corpusCC 734 PCPlain Cross (same as above, but no corpus)CC 734 PCBPlain Cross, with attaching bracket, no tripod stand

TORCHIERE LAMPS—CC 738

In classic design utilizing gently tapered hand-carved columns on a scalloped base. Hand blown Nu Gold glass supported on a Bronze top, 3-way mogul base sockets.

REPLACEMENT GLASS REFLECTOR—CB 231

11" diameter at widest point. 4" shank.

FLAG STAND—CC 754

Triangular open-face stand proudly accepts a folded flag. In Fruitwood finish, on matching Fruitwood wood pedestal *(not shown)*.

Williamsburg



Chapel Set

No Stand.Our Williamsburg group is made from solid hardwood Maple and finished in warm Burnt Maple finish. Also available in Walnut finish. *Please specify*.

CASKET BIER—CC 50011-9

Solid Maple with mar-proof Formica top. Authentically paneled and routed. Massive spindles on all four corners. Rubber protective bumpers, silent easy-rolling 5" casters.

TORCHIERE LAMPS—CC 50013-5

Designed for colonial beauty as well as extra stability. Turned spindle columns are set on solid wood base. Antique Brass metal tops hold beautifully pressed glass shade.

REPLACEMENT GLASS REFLECTOR—CB 231

11" diameter at widest point, 4" shank.

REGISTER LECTERN—CC 50014-3

Unique front panel and graceful spindle legs supported by perfectly stable square base. A fine piece of furniture with all the extras to make it practical. Ample storage space. Card holders on each side. Writing desk 16" x 20". Antique Brass lamp with concealed wiring. Overall height 52", center of desk 42".

Williamsburg



Devotional Set

PRAYER RAIL—CC 50017-8

Features a grained panel with turned spindles on either side. Thick foam rubber padded kneeler upholstered in velvet fabric or washable vinyl, in a variety of colors. Arm rest may be upholstered to match if desired at no extra charge. Please specify. 38" L x 31" H x 14" D.

CANDLESTICKS/SANCTUARY LAMPS—CC 50018-6

One piece design complete with ruby glass cylinders. Holds any standard 72 or 96 hour candle. Replacement Ruby mortuary glasses available — model *CB FB-1* for wax candles, *CB FB-2* for electric (*see page 49*). Electrification extra (*please specify*).

MASS CARD HOLDER—CC 50019-4, CC 50020-8

Comes with framed upper tray, 16" x 20" x 2¹/₈". Wood cross forms the center background. Two springs hold up to 100 cards, upright. 41" high to tray. *CC 50019-4* With springs *CC 50020-8* Without springs

CRUCIFIX—CC 50021-6

CC 50021-6 Matching Maple finish mounted on telescopic tripod stand. Complimented with Bronze plated metal corpus. 17" W x 33" H.

Also available:

CC 50024 RC same as above, but with Risen Christ corpus *CC 50023 PC* Plain Cross (same as above, but no corpus) *CC 50022 PCB* Plain Cross, with attaching bracket, no tripod stand

FLAG STAND—CC 50054

Triangular open-face stand proudly accepts a folded flag. In Solid Hardwood Maple finish, on matching Maple wood pedestal (*not shown*).

All pieces also available in Walnut finish. Please specify.

Lord Baltimore



Chapel Set

TORCHIERE LAMPS—CC 4100

Oak wood matching columns blended with Bronze metal finish on a 12" base. Beautiful glass mounted on the Bronze finish metal holder. Mogul base socket to accommodate 100/200/300 watt 3-way bulb. Overall height is 66½".

REPLACEMENT GLASS REFLECTOR—CB 10083

13^{*}/₈" diameter at widest point, 3^{*}/₈" tapered shank.

LECTERN—CC 4101

Massive Oak wood minister's lectern can be used as register desk. Lamp comes with concealed wiring and has pockets that may be used to store cards and other information. Writing surface measures 22" x 12½". Overall height is 52".

CASKET BIER—CC 4102

Oak wood posts and panels blended with solid wood top. The 5" swivel casters and "V" design in the center of the skirt, permits ease in clearing threshold and other floor obstructions. Rubber protective bumpers on top. 65" L x 25" W.

LOBBY ANNOUNCEMENT—CC 4120, CC 4121

Fashioned in Oak wood and stained in a rich English Oak finish. Custom made with a cornice top. Reinforced base measures 20" x 20" with single pedestal post. Bulletin board is illustrated with black felt grooved board measuring 20" W x 25" H. 65" overall height. Available open face or glass front with removable back.

- CC 4120 Without glass
- *CC 4121* With glass front and removable back
- AA 20-300 recommended ³/₄" Roman Art letters in free compartment box.

COLORED FELT ALSO AVAILABLE (extra charge)

Colors available: Dark Brown, Burgundy, Navy, Royal Blue, Medium Blue, Dark Green, Kelly Green, Olive, Gold, Rust, Red and Yellow.

Lord Baltimore



Devotional Set

Contemporary in design combining rich English Oak and a Bronze metal finish, lending an air of warmth and dignity to create a residential feeling that is so desirable. The metal is plated in an Antique Brass finish and lacquered for protection.

PRAYER RAIL—CC 4103

Thick foam padded upholstery on kneeler. 32" H x 40" W x 21" D with tip-proof supports.

CANDLESTICKS—CC 4104, CE CT14

Metal plated base measures 12" overall height, including vigil glass 53½". Will accommodate most candles.
Replacement Ruby mortuary glasses available — model *CB FB-1* for wax candles, *CB FB-2* for electric (*see page 49*).
Electrification extra (*please specify*). *CC 4104* Candlestick with Metal Holder and Ruby Glass

CE CT14 Optional Candle tube, 2" x 14"

MASS CARD HOLDER—CC 4105, CC 4105-SS

Framed tray measures 16" x 20" x 2%". Wood Cross is removable from its dowel support. Overall height 43". *CC* 4105 Without springs *CC* 4105-SS With set of 2 springs

CRUCIFIX—CC 4107 RC

Impressive sunburst Cross with plated Risen Christ corpus truly exemplifies the fulfillment of the Resurrection. *CC 4107 RC* Risen Christ (sunburst)

Also available:

- *CC 4106* Crucifix (sunburst) with traditional corpus (*not shown*)
- *CC 4108 PC* Plain Cross (sunburst) with tripod stand (*not shown*)
- *CC 4109 PCB* Plain Cross (sunburst) with attaching bracket (no tripod stand) (*not shown*)

FLAG STAND—CC 4154

Triangular open-face stand proudly accepts a folded flag. In Solid Oak finish, on matching Oak wood pedestal (*not shown*).



CASKET BIER—CC 888 WM

Wood grain Walnut Formica. Square corner post with fluted Brass accent trim. 5" silent swivel casters. Heavy cast protective corners. Walnut and Brass.

TORCHIERE LAMPS—CC 8800 WM

A full 67" high with Walnut grain Formica columns separated with fluted Brass decorations. 3-way mogul base socket. Heavy 10" square base.

REPLACEMENT GLASS REFLECTOR—CB 11

12" tulip design with standard 2 ³/₄" neck.

LECTERN—CC 541

Walnut finished veneer with 2 card pockets on each side. Lightweight with concealed wheels. Reflector lamp has hidden wire. Pull out storage drawer. 17" x 22" writing surface. 45" high.

Built in bulletin board, extra.

Dominican



Devotional Set

PRAYER RAIL—CC 180WM-S, CC 180WM-C

Walnut wood grain Formica with fluted Brass accent trim. Shown in straight back design. Available in curved design. 44" W x 20" D., with tip proof support, 31" H. Your choice of velvet or naugahyde upholstery in heavy padded kneeler and arm rest.

CC 180WM-S Straight back *CC 180WM-C* Curved back

CANDLESTICKS—CC 88WM

Complete with Ruby glass candles holder. Electrification extra (*please specify*). Replacement Ruby mortuary glasses available — specify model *CB 518* (*see page 49*).

MASS CARD HOLDER—CC 380WM

Tray measures 17" x 18". Crucifix is removable. Complete with 2 springs.

CRUCIFIX—CC 495

CC 495	Walnut finish wood Cross, 33" x 17".
	Complete with tripod stand.
Also available	
CC 496 RC	same as above, but with Risen Christ corpus
	(not shown)
CC 497 PC	Plain Cross (same as above, but no corpus)
	(not shown)
CC 498 PCB	Plain Cross, with attaching bracket, no tri-
	pod stand (not shown)

FLAG STAND—CC 354 WM

Triangular open-face stand proudly accepts a folded flag. In Solid Walnut finish, on matching Walnut wood grain pedestal (*not shown*).

Majestic



CASKET BIER—CC 888

Wood grain Walnut Formica. Square corner post with square Brass metal tubing. 5" casters.

TORCHIERE LAMPS—CC 8800

3" square Walnut Formica center post, 67" H. 10" square Brass base. Mogul base socket to accommodate 3-way bulb.

REPLACEMENT SHADES—CB 11

Replacement shades. 12" diameter. Standard 2³/₄" neck.

LECTERN—CC 541

Walnut finish hardwood. Heavy in appearance, yet lightweight. Large pull out storage drawer. Concealed wiring. Complete with side pockets. 17" x 22" writing surface. 45" High. Comes with concealed wheels. Optional bulletin board available.

CC 541 With Reflector lamp

Built in bulletin board, extra.

Majestic



Devotional Set

PRAYER RAIL—CC 180-C, CC 180-S

Contemporary design in Walnut wood grain Formica, accented with Brass metal. Kneeler and arm rest in heavy padded foam rubber. 30½" H x 44" W x 20" D. Curved as shown or straight back. *CC 180-C* Curved back *CC 180-S* Straight back

CANDLESTICKS—CC 88

Complete with Ruby glass candle holder. Replacement Ruby mortuary glasses available — specify model *CB 518* (*see page 49*). Electrification extra (*please specify*).

MASS CARD HOLDER—CC 380

Complete with 2 springs and cross. Top measures 17" x 18".

CRUCIFIX—CC 495

Walnut cross with Brass plated corpus. Adjustable tripod stand.

FLAG STAND—CC 354

Triangular open-face stand proudly accepts a folded flag. In Solid Walnut finish, on matching Walnut wood grain pedestal (*not shown*).

Imperial



CASKET BIER—CC 516SK

Solid center panel with Brass finished square tubing on sides. Heavy cast protective corners in Brass. 5" casters. Walnut Formica on all wood ply construction. No particleboard used.

TORCHIERE LAMPS—CC 510SK

Baked enamel tubing with Brass plated glass holder. 10" square base and accent trim, 67" high. 3-way socket on horn shaped glass shade.

REPLACEMENT REFLECTOR—CB 9234


13½" diameter at widest point. 35%" tapered shank-Nu Gold.

LECTERN—CC 513SK ND

Matching baked enamel tubes and Brass accented base, 17" x 20" table top with concealed wiring reflector lamp. Large metal card pockets. $8\frac{3}{4}$ " x $3\frac{1}{4}$ " message board.

CB 200-B Optional pen set. Black plastic pen and holder with Brass trim and Brass chain.

Imperial



Devotional Set

PRAYER RAIL—CC 515GSK, CC 515SK

Plaque, in Goldtone, highlights the brass relief of Christ in the Garden of Gethsemane. 40" W x 29" H x 16" D. Square Brass tubing on each side of curved rail. Aluminum frame with padded arm rest and kneeler. CC 515GSK With Gethsemane plaque CC 515SK Without Plaque

CANDLESTICKS/SANCTUARY LAMPS—CC 511SK

Baked enamel finish columns with 10" square Brass plated base. Accented with slender Brass center post. 54" high complete with ventilated cover. Ivory and Brass. Replacement Ruby mortuary glasses available — model *CB FB-1* for wax candles, *CB FB-2* for electric (*see page 49*). Electrification extra (*please specify*).

MASS CARD HOLDER—CC 512SK

Features extra large open book design. 12 ½" x 23". Slotted to hold Mass or memorial cards. Walnut finish. Stand matches candlesticks in color and design.


CRUCIFIX—CC 495

Walnut wood finish, 17" x 33" on adjustable tripod stand.

FLAG STAND—CC 554 SK

Triangular open-face stand proudly accepts a folded flag. In Solid Walnut finish, with pedestal that matches Imperial candlesticks in color and design *(not shown)*.

Royal



LAMPS—SHC 1500

Consists of 11" Goldtone glass reflector. Has 3-way 100/200/300 watt mogul base sockets. Overall height 66½".

REPLACEMENT GLASS REFLECTOR—CB 231

11" diameter at widest point. 4" shank.

LECTERN—SHC 1501

Has a 22" x 15 $\frac{1}{2}$ " Walnut Formica writing surface with 8 $\frac{3}{4}$ " x 3 $\frac{1}{4}$ " announcement board, optional swivel ball-point pen and two card pockets. Overall height is 51".

CB 200-B Optional pen set. Black plastic pen and holder with Brass trim and Brass chain.

CASKET BIER—SHC 1502

Constructed in non-marring Walnut Formica. Quiet, smooth 5" swivel casters. heavy metal corners. 65" L x 21 ½" H.

STOCK FINISHES

Brass/Gold or Brass/Black.

Royal



Devotional Set

PRAYER RAIL—SHC 1503

Kneeler and hand rest is heavily padded with foam rubber and is upholstered with your choice of velvet or washable naugahyde, in a variety of colors. Measurements are $28 \frac{1}{4}$ " H x 39 $\frac{1}{2}$ " W x 16" D.

CANDLESTICKS—SHC 1504

With sanctuary lamps. All candles up to 7-day can be used on this candlestick and sanctuary lamp which is permanently attached. Overall height 51". Replacement Ruby mortuary glasses available — model *CB FB-1* for wax candles, *CB FB-2* for electric (*see page 49*). Electrification extra (*please specify*).

MASS CARD HOLDER-SHC 1505, SHC 1505-SP

A Gold gallery encloses the 14 ½" x 17 ½" Walnut Formica tray on this beautiful Mass card holder. Overall height 36". SHC 1505 Without springs SHC 1505-SP With set of 2 springs

CRUCIFIX—SHC 1506

Walnut finish wood, Cross measures 33" x 17". Corpus available in Brite Brass or Antique Bronze finish. Comes with tripod stand or chains for hanging from ceiling.

FLOWER VASES—SHC 1507

On matching pedestals.

FLAG STAND—SHC 1554

Triangular open-face stand proudly accepts a folded flag. In Solid Walnut finish. Pedestal matches candlesticks. (*not shown*)

STOCK FINISHES

Brass/Gold or Brass/Black. Special finish add 20%.

Virtuoso



LAMPS—CC 310KL

Gracefully designed, featuring 2" reeded column on 12" base with decorative bottom, 66" tall. Has 3-way 100/200/300 watt mogul base sockets. Antique Bronze finish.

REPLACEMENT GLASS REFLECTOR—CB 11

12" diameter, standard 2³/₄" shank.

CASKET BIER—CC 316KL

Featuring 3 Bronze plated 2" reeded tubes on each side. Heavy protective corners, easy rolling 5" casters. Rubber bumpers on top. Constructed in non-marring Walnut Formica. 65" L x 21/2" H.

REGISTER/LECTERN—CC 314KL

Matching 2" reeded column on 14" base with decorative bottom. Large writing surface with reflector lamp. Measures 42" high to front of writing surface; 54" tall overall to top of light.







Devotional Set

PRAYER RAIL—CC 315KL

Light weight cast aluminum frame with fluted $1\frac{4}{2}$ tubes and Bronze plated decorative metal. Heavy foam padded upholstery in your choice of velvet or washable naugahyde, in a variety of colors. 29" H x 39 $\frac{1}{2}$ " W x 16" D.

CANDLESTICKS—CC 311KL

Complete with sanctuary lamps and Ruby glass holder includes ventilated top. Antique Bronze. Replacement Ruby mortuary glasses available — model *CB FB-1* for wax candles, *CB FB-2* for electric (*see page 49*). Electrification extra (*please specify*).

MASS CARD HOLDER—CC 312KL

Gold frame top, $14\frac{1}{2}$ " x $17\frac{1}{2}$ " Walnut Formica tray with 2 springs to hold cards. Bronze finish stand.


CRUCIFIX—CC 495

Walnut finish wood Cross, measures 33" x 17". Antique Bronze corpus. Tripod stand or decorative chains for hanging from ceiling.

FLAG STAND—CC 3354 KL

Triangular open-face stand proudly accepts a folded flag. In Solid Walnut finish, on Bronze finish decorative pedestal to match candlesticks (*not shown*).

Criterion



LAMPS—CC 200KC

Decorative base with 2" reeded tubes, 3-way mogul socket and turn switch, 66" high. Antique Bronze.

REPLACEMENT GLASS REFLECTOR—CB 9234

13½" diameter at widest point. 3⁵/₈" tapered shank–Nu Gold.

CASKET BIER—CC 206KC

Metal posts at each corner, mar-proof Formica. Combination Antique Bronze and Walnut wood grain Formica. 5" silent ball-bearing casters.Walnut Formica, smooth 5"

casters, measures 65" L x 22" H x 25" W.

LECTERN—CC 214KC

Decorative base with 2" reeded tubing. Features Walnut Formica writing surface. Measures 42" high to front of writing surface; 54" tall overall to top of light.



Criterion



Devotional Set

PRAYER RAIL—CC 205KC

Aluminum frame construction, fluted tube in rich Bronze finish. Padded arm rest and kneeler with drape in matching velvet or Naugahyde. Your choice of colors. Measures $28\frac{1}{4}$ " H x $39\frac{1}{2}$ " W x 16" D.

CANDLESTICKS—CC 201KC

With sanctuary lamps permanently attached. Ventilated cover on Ruby glass to accommodate up to 7-day candle. Bronze finish. Replacement Ruby mortuary glasses available — model *CB FB-1* for wax candles, *CB FB-2* for electric (*see page 49*). Electrification extra (*please specify*).

MASS CARD HOLDER—CC 202KC, CC 202KC-SS

Gold frame measures 14 ½" x 17 ½" with Walnut Formica tray. *CC 202 KC* Without springs

CC 202 KC-SS With set of 2 springs

CRUCIFIX—CC 204 KC

Walnut finish Cross, 33" x 17" with Bronze plated corpus. Comes with adjustable tripod stand.

FLAG STAND—CC 254 KC

Triangular open-face stand proudly accepts a folded flag. In Solid Walnut finish, on Bronze finish filigree pedestal to match candlesticks (*not shown*).



All casket biers are constructed of AB quality Plywood. No particle board is used.



A wonderful blend of select Cherry wood and mar-proof matching Formica. The hand-carved posts and panels, plus the decorative grill work on either side, create a superb furniture piece you will be proud of. 5" silent ball-bearing casters, decorative corners.



CRITERION CC206KC

Metal posts at each corner, mar-proof Formica. 65" L x 25" W. Combination Antique Bronze and Walnut wood grain Formica. 5" silent ball-bearing casters.

DOMINICAN CC888WM

Wood grain Formica. Square corner posts with with decorative fluted metal accents and 5" silent ball-bearing casters.

MAJESTIC

SIMPLICITY

CC666

CC888

Same as CC888 except with Brass accent metal tubing.



Two drapes in one. Choose one color for each side. Each side a complete drape in your choice of colors. Also available in single face.

Constructed of wood grain Formica. 5" silent ball-bearing

casters. 65" L x 25"W. Walnut wood grain finish.

Five-fold metal wire frame holds drape in position. Special corner hinges allows you to fit any casket corner. Square, round or hexagon. Snug fit every time. Measures 22" H x 132" L. Fits front and two sides of casket.

COLORS IN RIPPLED VELVET: Gold, Cardinal, Green, Steel

Grey, Royal Blue, Brandy or Black

CB4005-2	Duodrape (2-sided), complete with frame
CB4005-1	Single face (1-sided), complete with frame
CB4005-F	Frame only
CB4005-1D	Single face, drape only
CB4005-2D	Duodrape, double face, drape only





ACRYLIC CASKET DISPLAY SUPPORTS

Show off the appearance of your more elaborate casket on these handsome supports. Two or three units can hold the heaviest caskets, with a clean look that focuses attention right where it should be — on the casket itself. Heavy, breakproof Acrylic Lucite construction makes it practically indestructible. Grooved interlock goes together quickly, disassembles easily and stores flat to save space. Each panel 22" x 22" x 1/4" thick. Available in Clear or semi-transparent Bronze style. *CE 4950* Clear Acrylic Lucite Casket Supports *CE 5950* Bronze Acrylic Lucite Casket Supports

PREMIUM CASKET DISPLAY SYSTEM

Top-of-theline, two-tier

casket display system of rugged formed steel construction is the industry's premier statement of subtle elegance in the casket display room. When fully extended, the fool-proof, scissored dolly is automatically gauged for the proper distance and clearance to eliminate annoying and costly scratches from the casket above. Four 3" heavy-duty ball-bearing wheels roll effortlessly in their own steel tracks, making this the ideal answer for showrooms with and without deep pile carpeting. Bottom tier accepts caskets up to 25" tall. Top tier and dolly easily support up to 400 lbs. Tilt bracket allows top casket to gently tilt forward for better view, if desired. Available in black or or almond color powder-coated finishes. Minimal assembly required.

CEB4000

Premium Two-Tier Casket Display System

HEAVY-DUTY CASKET DISPLAY SYSTEM

Design features an angled top tier support to help clients get a better view of both the casket's exterior and interior. Molded from heavy-duty tubular steel, this system is ideal for your display room. Bottom tier accepts caskets up to 25" tall. Top tier and

dolly easily support up to 300 lbs. Four 3" heavy-duty ball-bearing wheels are ideal for hard-surface floors or commercial carpet. Rolls in and out effortlessly. Available in black or almond color powder-coated finishes. Minimal assembly required.

CEB2000/2500 Heavy-Duty Casket Display System



LIGHTWEIGHT CASKET DISPLAY RACK

Show off the interior of both caskets with this casket display rack. Made of sturdy welded steel tubing. Knocks down easily for storage or shipment. Minimal assembly required.

B6000 Two-Casket Display System 34"W x 48"L x 54"H



"NEARLY INVISIBLE" CASKET PEDESTALS

Show off the casket, not the supporting bier, with these hexagonal clear Plexiglas[®] pedestals. Fitting in with virtually any decor, they almost make the casket look like it's floating on air. These durable, sturdy pedestals won't collapse or tip while the casket is being transferred. For easy storage and handling, the pedestals slip inside one another. Each hexagonal pedestal is 22" high — ideal for merchandising the premium details of your finest caskets. *CE 6950* "Nearly Invisible" Casket Pedestals



Commemorative Displays



FRATERNAL EMBLEM DISPLAY STAND

A wonderful goodwill-builder. Funeral Directors are called upon time and time again to display the Emblems of various organizations. This display stand is crafted in a beautiful antique white frame with gold highlights. Interior is finished in off-white with illumination from top. The emblems are all cast construction with antique bronze finish. The stand is adjustable to a height of 8 feet. The emblem display itself measures 17" x 17" square and is 3" deep. Unit is complete with stand and any one emblem.

*CC*478 Display stand with your choice of any one emblem



Emblem Selection

Emotem Sete	cuon
CC479E-1	Sacred Heart Emblem
CC479E-2	Eastern Star Emblem
CC479E-3	Moose Emblem
CC479E-4	Praying Hands
CC479E-5	Shriners Emblem
CC479E-6	Rotary Emblem
CC479E-7	Star of David
CC479E-8	Madonna Emblem
CC479E-9	Elks Emblem
CC479E-11	Odd Fellows Emblem
CC479E-13	Filigree Cross (not shown)
CC479E-14	Masonic Emblem (shown in
	above box)

RUSSIAN ORTHODOX CRUCIFIX

Cross made from solid walnut. Measures 36" x 20". Metal corpora in your choice of antique bronze or brass finish. IHUI insignia in matching finish. Adjustable tripod stand included. Also available crucifix-only, with mounting bracket (no stand). CC 476 Russian

Orthodox Crucifix

GREEK ORTHODOX CRUCIFIX

Authentic Greek Orthodox Crucifix is made from solid walnut. INBI sign and corpora in antique bronze or brass finish. Complete with adjustable tripod stand. Measures 34" x 20". Also available crucifix-only, with mounting bracket (no stand). CC 477 Greek Orthodox

Crucifix

MASONIC EMBLEM ON ADJUSTABLE **DISPLAY STAND**

This solid wood Emblem is finished in Rich Walnut Stain and displays behind casket. Top height adjustable from 38" to 86", overall size: 21"W x 26" Tall.

CC475 Masonic Emblem on Adjustable **Display Stand**



Now you can give proper display to the large Perpetual Mass cards in a small space. Comes with 12 spring-type hand clips. Brass finish on a 10" base.UPS shippable. CC559 Perpetual Mass Card Holder

Contribution Boxes



LUCITE MEMORIAL CONTRIBUTION BOX ON METAL STAND

Lucite Memorial contribution box on Bronze stand. Wide slot on top will accept money envelopes. Hinged side opens when unlocked for easy removal of contents. Comes with lock and key. *CC12070/2380* Contribution Box on Bronze stand



Glass front contribution box on Versailles stand. Has wide slot on top to accept money envelopes. Rear door with lock and key for easy access. Side pockets to store envelopes. Also available on other stands to match any of our other furniture sets.

- *CC751* Memorial contribution box, complete with Versailles stand
- *CC752* Memorial contribution box only, for tabletop use, or for adapting to your stand



CLEAR LUCITE MEMORIAL CONTRIBUTION BOX CC2279

Lucite Memorial contribution box with lock and key. Slot on top will take large envelopes containing money contributions. Bottom slides out when unlocked for easy removal of contents. Available with or without cross (please specify). Cross version shown.



CLEAR LUCITE MEMORIAL CONTRIBUTION BOX *CC2380*

Clear Lucite Memorial contribution box with wide slot at top to accept money envelopes. Has lock and key.

May be mounted on wall or placed on table. Wide slot on top will accept large envelopes containing money contributions. Hinged side opens when unlocked for easy removal of contents. Comes with lock and key.





Contribution Box on New Bostonian stand complete with sturdy all-Cherry construction. Stand features 3 sides, see-through Plexiglas with rear door lock and key for easy access. Cherry finish. Also available on other stands to match any of our other furniture sets.

- *CC951* Cherry Contribution Box, complete with New Bostonian stand
- *CC952* Cherry Contribution Box only, for tabletop use, or for adapting to your stand





The Grand Rapids Lecterns – now with new faces. Your choice of five modifications on the ever-popular lectern. made from hardwood and finished in warm walnut. Tiered base, 13¹/₄" square, tapered center post with 22¹/₂" xx 16" writing surface.



CC487GR Carved wood, decorative reflector shade.



CC486GR

Wood card pockets w/metal

reflector shade. Area for announcement board. Announcement board extra (please specify).

PORTABLE PULPIT CC541

Massive-looking, yet light in weight. Large storage drawer is finished on the inside, and is removable to create a shelf for ministers' books and notes. Concealed wire light fixture. Walnut finish used throughout. 17" x 22" writing surface. Overall height is 45". Has side pockets for cards. Bulletin board available (extra). Comes with concealed wheels for portability. (Other wood finishes available --- contact your Church & Chapel representative.)

CC489GR Same as CC486GR, except has handy storage

area to hold books, etc.

CC488GR Same as CC485GR, except has handy storage area to hold books, etc.

CC485GR Metal reflector shade, Antique Bronze or Brass finish (please specify).

Register Stand



CC2350 Available in Antique Bronze or Chrome Plate finish (*please specify*)



Available in Antique Bronze or Chrome Plate finish (*please specify*) CC544

Same as above with 4 posts in Bronze or Chrome Plate finish (*please specify*)



CC625 Available in Brass, Antique Bronze or Chrome Plate finish (*please specify*)



CC725 Available in Antique Bronze or Chrome Plate finish (*please specify*) CC725NC Same as above without Cabinet Top.



CC101 Available in Antique Bronze or Chrome Plate finish (*please specify*)



Available in Antique Bronze or Chrome Plate finish (please specify)



CC2000 Available in Brass, Antique Bronze or Chrome Plate finish (*please specify*)



CC595 Available in Antique Bronze or Chrome Plate finish (*please specify*)

Sound Systems

PORTABLE LECTERN WITH SOUND SYSTEM

This distinguished pulpit is also a complete, self-contained sound system that can easily cover audiences up to 3,000 or rooms up to 20,000 sq. ft. The built-in sound column contains two IJI Jensen 6"x8" speakers, and has room for an additional optional speaker system. A professionalstyle microphone is mounted on an adjustable flexible-rod microphone holder, or can be unmounted and used with the 15-ft. cable (supplied). Also included is an auxiliary input for a tuner, stereo, tape recorder, etc. and three extra outputs

for additional speakers, a tape recorder or other devices. Powered by ten D-sized alkaline batteries for as much as a full year under typical use (200 hours). Optionally, may run off recharge able nicad battery pack or AC adapter. This lightweight system moves easily from room to room on concealed wheels. All-wood construction, with table and base covered with easy-care melamine, and matching vinyl-finished column. Base dimensions 21" wide x 15" deep. Reading table dimensions 20" wide x 13" deep. Weight (with batteries) 76 lbs. Available in Mahogany, Light Oak, Medium Oak or Walnut finish (*please specify*).

> CE S-500 CE S-1465 CE S-1460 CE S-1100 CE S-1201

Lectern with Sound System Optional Nicad Battery Pack Optional AC Adapter/Recharger Optional Reading Lamp Additional Speaker System

TABLETOP LECTERN WITH SOUND SYSTEM

Attractive and easy to move and set

up, this lectern's built-in speaker reaches audiences up to 1,000 or covers a 10,000 sq. ft. room. Can be set on any tabletop, or (as shown) on



shown) on optional Media Cart Base. Runs up to 200 hours on 10 D-sized alkaline batteries; optional rechargeable battery pack and AC adapter also available. Oak or Walnut easy-care finish (please specify).

	1 1 577
CE S-250	Table-top Lectern
CE S-260	Media Cart Base
CE S-1465	Optional Nicad Battery
	Pack
CE S-1460	Optional AC
	Adapter/Recharger

FOLDING TABLETOP SOUND

SYSTEM Similar to

Similar to above, but folds compactly for extra-easy portability. Optional carrying case with wheels available. Oak or Walnut

available. Oak of Walnut
finish (*please specify*). *CE S-270* Folding Sound System *CE S-1900* Wheeled Carrying Case



Folds to a compact 5''x17''x22''.



PORTABLE AUDIO SYSTEM

CE S-222W

CE S-1600

Lightweight and compact, this sound system measures only 10" high x 13" long x 3½" thick, yet it boasts a full 50-watt multimedia stereo amplifier and a 6" x 8" IJI Jensen speaker. Features 3 microphone inputs, up to four speaker outputs, and a line-in for CD or tape player for background music.Operates off of 10 D-sized alkaline batteries, or same rechargeable battery pack or AC adapter as other units on this page. Available in standard or wireless models.



Wireless microphone kit

LIGHTWEIGHT PORTABLE PODIUM

Rugged compact system sets up quickly — opens into two pieces — tabletop lectern and separate external speaker. Provides true

stereo sound that can reach up to 1,500 people, using two 6"x8" IJI Jensen speakers. Optionally available with CD player and tape player for background music during services. Operates off of 10 D-sized alkaline batteries, or same rechargeable battery pack or AC adapter as above.

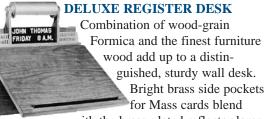
CE S-122A Basi CE S-132A Port Play

Basic Portable Podium Portable Podium with CD Player & Tape Player



Wireless Audio SystemCE S-222NStandard Audio SystemWireless Lapel Microphone kit (converts all sound systems to wireless)

Wall Register Desks



with the brass-plated reflector lamp. Large 15" x 21" writing board folds flat when not in use. Comes with bulletin board. Packed with toggle bolts ready to install. Your choice of Walnut or Maple Fruitwood (please specify).

Deluxe Register Desk CC225



Durable wood-grain Formica writing surface measures 15" x 21". Available with with brass-plated card pockets & brass-bound message board.

Features brass-plated reflector with hidden wire. Writing board folds flat when not in use. Packed with toggle bolts ready to install. Your choice of Walnut or Maple Fruitwood finish. (please specify).

CC325	Quality Wall Register Desk
CC326	As above, without cast card pockets
CC285	8" x 4" message board

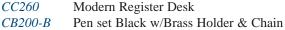
ECONOMY REGISTER DESK

The simple styling enhanced with the allwood-grain Formica material and bright brass reflector make the Economy Register Desk

look more expensive than it really is. The large 15" x 21" writing board folds flat when not in use. Packed with toggle bolts ready to install. Your choice of Walnut or Maple Fruitwood finish. (please specify). CC250 Economy Register Desk



Fruitwood wood-grain finish. (Please specify both lamp and wood grain finishes).





RECESSED WALL REGISTER CC362 - CC364

Made of Hardwood Maple. Folds to only $3\frac{3}{4}$ " when not in use. Can be recessed in wall to a mere $\frac{3}{4}$ ". Overall size is $23\frac{1}{2}$ " wide x 20" high. If recessed into wall, rough opening should be cut to 19¹/₂" wide by 16" high by 2³/₄" deep. Satin Brass fold-down swivel light plugs directly into concealed

electrical outlet

box with 1/2" knockouts. Writing surface is $18\frac{1}{2}$ " wide by $14\frac{3}{4}$ " deep. Comes in Walnut finish, unfinished, or primed ready-to-paint. CC362 Pacassad Wall Pagistar unfin

CC302	Recessed wall Register, unfin-
	ished
CC363	Recessed Wall Register, primed,
	ready for painting
CC364	Recessed Wall Register, Walnut
	finish
CC286	Brass-framed Bulletin Board,
	8 ³ / ₄ " x 3 ³ / ₄ ", Black felt background
СВ200-В	Black plastic pen with Brass hold



When not in use, register folds into wall for a clean look

der and chain



DIPLOMAT WALL REGISTER

Maple Wood with writing surface in matching Formica. Complete with card pockets. Antique Brass reflector.

Overall size is 28 ½" H x 20" W x 3 ¾" D when closed. Writing board measures 19" W x 17 ½" deep.

CC270 Diplomat wall register *CC287* Optional slip-on grooved board



Register folds flat when not in use.



CLASSIC REGISTER PEN SET

Attractive register pen with chain, in Gold. Pressure-sensitive mounting base. CC103 Classic Gold Pen with Chain *CC 1030* Refills (set of six)

ECONOMY REGISTER PEN SET

Plastic pen and holder with chain attached. Available in

СВ200-В *CB211*

Black with Brass trim. Economy pen set refills (set of six)

Replacement Lamp Shades



CB 282 13 ½" diameter 9 ¾" high 2 ¾" shank



CB 11 12" diameter (no Brass band) 2 ³/₄" shank



CBD 5 13 ½" diameter 2 ¾" shank



CB 91 16" diameter 2 ³⁄₄" shank **CB 145** 16" diameter (no Brass band) 2³/₄" shank

CB 75 16" diameter 2 ³⁄₄" shank



CB 11047 11" diameter 3" shank



CB 11056 8 ½" diameter at top 12½" high 3" shank



CB 231 11" diameter at widest point 4" shank

Lamps



Comp-Directory System

Create and print directory announcements on your computer, then easily and quickly display them with dignity and elegance.

CHAPPEL D TERESA SCOTLAND

VIBITATION EDWERTATION FAL - PAR PAL MAIN OF CHRISTIAN DURAL THURSDAY DIR AM EL ANOS CHURCH QUEEN OF HUASTEN CEMPTON

SINGLE-PEDESTAL

with three inner panels

are easy on this versatile stand.

Shown with three inner panels

using half-page computer-gen-

15" wide x 20" high on a con-

temporary-styled pedestal, for

an overall height of 65". Inner

announcements to slip in or out

changes. Choose from back-

ground mat colors and

frame styles (Frame Set A)

Antique Bronze stand

panels are 12" wide and 5¹/₂"

high, allowing half-page

easily, for quick directory

on page 41.

erated announcements. Frame is

Multiple announcements

DIRECTORY

Available in a wide variety of wall-mounted and free-standing sizes, for full letter-sized pages and

half pages. See the complete range of available frame styles and background colors on page 41. Custom sizes, colors and frames also available.



DUAL-PEDESTAL DIRECTORY With room for

six listings, each on a half-sheet of standard 81/2" x 11" paper, this deluxe stand is at home in your busiest locations. Exterior dimensions are 30" wide x 20" high, mounted on a double pedestal for a total height of 60". Choose from background mat colors and frame styles (Frame Set A) on page 41.



AA8413/421-8

AA 8413/421-9 AA 8413/421-10 AA 8800 LIGHT

with open face Walnut frame Chrome stand with open face Chrome frame Brass stand with open face Brass frame Small optional light with

DAVID BROCK DRIPIN CHIEF IS THE R. M. OF THE CO.

SINGLE LISTING PEDESTAL DIRECTORY

TERESA SCOTLAND

Available with an open face and tamper-resistant cover, & featuring your computer-generated announcements. New 81/2" x 11" pages are easy to insert from an opening on the top of the frame. Frame size is $12^{"}$ wide x $9^{1}_{2}^{"}$ high. In-cluding stand, overall height is 46". Choose from background mat colors & frame styles (Frame Set B) on page 41.

AA 860-8 Antique Bronze stand with open face Walnut frame AA 860-9 Chrome stand with open face Chrome frame AA 860-10 Brass stand with open face Brass frame

with open face Walnut frame AA 8506 SM-9L Chrome stand with open face Chrome frame AA 8506 SM-10L AA 8506 SM BO

Committee and

AA 8506 SM-8L

Brass stand with open face Brass frame Board-only (without pedestal)

Antique Bronze stand

FOUR-LISTING DUAL PEDESTAL DIRECTORY

With room for four listings, each on a full sheet of $8^{1}_{2"}$ x 11" paper, this deluxe stand is a cordial welcome for visitors to your home. Exterior dimensions are 30" W x 28"H, mounted on a double pedestal for an overall height of 68". Choose from background mat colors and frame styles (Frame Set A) on page 41. AA 8504-1 G-10 Brass stand and frame for four

AA 8504-LG-10	Brass stand and frame for four
	8 ¹ / ₂ " x 11" announcements
AA 8504-LG-8	Antique Bronze stand and Walnut
	frame for four 8 ¹ / ₂ " x 11" announce-
	ments
Also available for	two announcements (not shown):
AA 8502-LG-10	Brass stand and frame for two
	8 ¹ / ₂ " x 11" announcements
AA 8502-LG-8	Antique Bronze stand and frame
	for two 8 ¹ / ₂ " x 11" announcements
AA 8000 LIGHT	Large optional light with two bulbs



one bulb



AA 866-8

AA 866-9

BACK-OPENING PEDESTAL DIRECTORY

Loads from back. Fixed with tamperresistant acrylic cover. Fresh 81/2" x 11" pages are easy to insert from the back. Frame is 15"W x 12"H. Including stand, overall height is 48^{1}_{2} ". Choose from background mat colors and frame styles (Frame Set B) on page 41. Also available sized for vertical legal-sized paper (specify model 877). Antique Bronze Stand with Walnut frame Chrome Stand with Chrome frame AA 866-10 Brass Stand with Brass frame



AA8421LG-20



SINGLE PANEL DIRECTORIES

One panel with magnetic closure door frame and shatter-resistant acrylic window. Overall size is 19" wide and $16\frac{1}{2}$ " high, accepts one standard 8 $\frac{1}{2}$ " x 11" sheet. Your choice of stock background and frame style from Frame Set C (see page 41).

Item Number	Frame
AA8181 LG	Antique White
AA8421 LG-20	Walnut
AA8371 LG-10	Brass
AA8371 LG-9	Chrome
AA8000-L	Optional lock & key

Also available without door	or acrylic window
Item Number	<u>Frame</u>
AA841W1 LG	Walnut
AA841B1 LG	Brass
AA840C1 LG	Chrome

TOP-LOADING SINGLE PANEL WITHOUT BORDER

Similar to Single Listing Pedestal Directory on page



38, but for wall mounting (no pedestal). Accepts a full sheet in a small frame size. Choose from frame styles (Frame Set B) on page 41.

Item Number		
AA	860BO-20	
AA	860BO-10	
AA	860BO-09	

Choose from Frame Set A, page 41

Frame Walnut Brass Chrome

Other Open-Frame Wall Models (without door) not shown

Paper Size # Panels Dimensions Walnut Frame **Brass Frame Chrome Frame** Three Full Sheet 22" x 40" AA841W3 LG AA841B3 LG AA840C3 LG Three Half Sheet 15" x 20" AA841W3 SM AA841B3 SM AA840C3 SM Four Half Sheet 18" x 25" AA841W4 SM AA841B4 SM AA840C4 SM Six Half Sheet 22" x 40" AA841W6 SM AA841B6 SM AA840C6 SM Six Half Sheet 30" x 20" AA8506SMBO-20 AA8506SMBO-10 AA8506SMBO-09

Wall Directories

TWO-PANEL DIRECTORIES


Two panels with magnetic closure door frame and shatter-resistant acrylic window. Overall size is 18" wide and 24" high, accepts two standard 8 $\frac{1}{2}$ " x 11" sheets. Your choice of stock background and frame style from Frame Set C (see page 41).

(see page 41).	
<u>Item #</u>	<u>Frame</u>
AA8182 LG	Antique
	White
AA8422 LG-20	Walnut
AA8372 LG-10	Brass
AA8372 LG-9	Chrome
AA8000-L	Optional
	Lock &
	key

Also available without door or acrylic window

<u>Item Number</u>	<u>Frame</u>
AA841W2 LG	Walnut
AA841B2 LG	Brass
AA840C2 LG	Chrome

AA8182LG



AA8374LG-10



FOUR-PANEL DIRECTORIES

Four panels with magnetic closure door frame and shatter-resistant acrylic window. Overall size is 30" wide and 28" high, accepts four standard 8 $\frac{1}{2}$ " x 11" sheets. Your choice of frame style (Set C) and mat background (see page 41).

Item Number	<u>Frame</u>
AA8184 LG	Antique White
AA8424 LG-20	Walnut
AA8374 LG-10	Brass
AA8374 LG-9	Chrome
AA8000-L	Optional Lock & key
Also available without door or acrylic window	
Item Number	<u>Frame</u>
AA841W4 LG	Walnut

Item Number	<u>Frame</u>
AA841W4 LG	Walnut
AA841B4 LG	Brass
AA840C4 LG	Chrome



BACK-OPENING SINGLE PANEL DIRECTORY

Wall-mounted Comp-Directories work well over any of our wall registers (model CC260, above, shown — see page 35). This model displays a single sheet with a colorful mat, and loads from back — similar to back-opening Pedestal Directory on page 38, but for wall mounting (no pedestal). Choose frame style from Frame Set B, page 41.

Item Number	<u>Frame</u>
AA866BO-20	Walnut
AA866BO-10	Brass
AA866BO-09	Chrome





next page. AA8186LG Antique White frame Walnut frame AA8426LG-20 Brass frame AA8376LG-10 AA8376LG-9 Chrome frame Optional Lock & key AA8000-L also available without door or acrylic window Walnut frame AA841W6LG Brass frame AA841B6 LG AA840C6 LG Chrome

OUTDOOR PEDESTAL DIRECTORY/MARKER

Ideal for graveside services. Loads from top in weather-resistant acrylic carrier. Fits $8\frac{1}{2}$ " x 11" announcements. Frame measures 12" wide x $9\frac{1}{2}$ " high. Complete with foot peg for ease of mounting in ground. Available in Satin Aluminum or Brass frame. Black stake.

SIX-PANEL DIRECTORY

Similar to Three-Panel Directory at

right, but holds a full six 8½" x 11" announcements. Available open-

frame with acrylic cover for each

announcement, or with magnetic

Choose background color and frame

style (Frame Set C) from options on

over door. 30" wide x 40" high.

AA897-L-9 Satin Aluminum frame with Black stake

AA897-L-10 Brass frame with Black stake



SLIP-ON WALL DIRECTORIES

Removable from the wall for easy mounting of your computer-generated announcement on a half-sheet of standard 8½" x 11" paper. Just fold a standard letter-sized sheet in half and slip it into the Comp-Directory from the top. Available in Brass, Walnut or Chrome

finish (choose from Frame Set B, next page), single or double face. Mounting brackets furnished. Single face board may be also used flush against the wall — hangers will be furnished — (*please specify right-, left-, or flush-mount*). Overall dimensions 12" wide x 5½" high.

AA831C SF	Single face Chrome frame
AA831W SF	Single face Walnut frame
AA834B SF	Single face Brass frame
AA831C DF	Double face Chrome frame
AA831W DF	Double face Walnut frame
AA834B DF	Double face Brass frame



THREE-PANEL DIRECTORY

Room for three 8½" x11" announcements, can be placed anywhere on brass easel (sold separately). Available open frame with acrylic cover for each announcement, or with magnetic over door. 22" wide x 36" high; 62" high on optional easel. Choose background color and frame style (Frame Set C) from options on next page. (Please specify if you plan to use this board on an easel.)

With Magnetic Over-Door: AA8183LG Antique White

Frame AA8423LG-20 Walnut Frame AA8373LG-10 Brass Frame

With Open Frame: AA841W3LG Walnut Frame AA841B3LG Brass Frame

Chrome Frame

Optional Brass Easel only

AA840C3LG CC1195-10



Available Mat Colors


Frame Styles





FRAME SET A			
A-1	Bright Chrome		

A-2	Solid Walnut
A-3	Bright Brass




FRAME SET B			
<i>B-1</i>	Aluminum		
<i>B-2</i>	Bright Brass		
B-3	Solid Walnut		

Available Magnetic Background Colors

newport blue (#977)

light green (#939)



DISPLAY PAPER

ments.

AA8067

Heavyweight 81/2" x 11" Ivory

Paper is ideal for your announce-

Display Paper,

100 Sheets



FRAME SET C

- *C-1* Aluminum
- *C-2* Antique White
- C-3 Plain Solid Walnut
- C-4 Bright Brass



FRAME SET D

- *D-1* Plain Solid Walnut*D-2* Plain Solid Oak
- *D-3* Bright Brass
- *D-4* Antique White
- *D-5* Reeded Dark
- *D-6* Reeded Light
- D-7 Reeded Gold

Celebration of Life Photo Galleries



Mats displayed on gallery with Antique White/Tan frame.

CELEBRATION OF LIFE OPTIONAL LIGHT

Highlight memorabilia with large, convenient 2-bulb light. Light is removable with Velcro[®] mount. *CC1300* 2-bulb light for

light for Celebration of Life Gallery



ADDITIONAL MAGNETIC MATS

Available in Green, Blue, Burgundy or Tan (see samples on page 41).. *CC1994* Complete set of 28 mats: (4) Wallet Size, (8) 3½" x 5", (2) Instant Picture, (2) 4" x 6", (1) 5" x 7", (1) 9½" x 7½", (1) 8" x 10", (1) 8½" x 11", (8) corners *CC94-09* corners for any size picture (set of four)



CC1195-22 Oak/Brass easel CC1195-10 All-Brass easel CC1195-36 All-Wood easel (specify light or dark finish) CC1196-10 Small Tabletop Brass easel (not shown)

Celebration of Life Photo Galleries

CELEBRATION OF LIFE MAGNETIC DISPLAY BOARDS

The ideal way to display photos, notes, and other memorabilia, to help families celebrate the life of the deceased. Magnetic mats quickly and securely hold items against display board. Boards come in two sizes — large (34" x 44") or small (26" x 32"), and in your choice of background color (tan, green, blue or burgundy). Also available in a wide variety of frame styles (choose from Frame Set D, page 41). Matching all-Brass, all-Wood (light or dark finish), or Oak tripod easel with Brass accents — available as part of a set with display board, or separately.

- *CC1391-10* Small 26" x 32" display board with mat package, your choice of frame & background color, and all-Brass easel
- *CC1391-36* Small 26" x 32" display board with mat package, your choice of frame & background color, and all-Wood easel
- CC1391-22 Small 26" x 32" display board with mat package, your choice of frame & background color, and Oak/Brass easel
- *CC1393-00* Small 26" x 32" display board with mat package and your choice of frame & background color (*no easel*) *CC1390-10* Large 34" x 44" display board with mat package, your choice of frame & back-
- ground color, and all-Brass easel
 CC1390-36 Large 34" x 44" display board with mat package, your choice of frame & background color, and all-Wood easel
 CC1390-22 Large 34" x 44" display board with mat package, your choice of frame & back-
- *CC1392-00* ground color, and Oak/Brass easel Large 34" x 44" display board with mat package and your choice of frame & background color (*no easel*)



STORAGE CASES WITH HANDLES

Protects your Celebration of Life boards when not in use, and makes transportation of units convenient. (*not shown*) *CC1997-00* For large 34"x44" frame *CC1998-00* For small 26"x32" frame *CC1996-00* For Brass or Oak/Brass easel only *CC1999-00* For All-Wood easel only

Family Memories Display System

FAMILY MEMORIES DISPLAY SYSTEM

Make it easy for families to display their loved one's memories with the Family Memories Display System. A few of the advantages this system offers are:

- Distinguished looking frame that holds standard-sized 24" x 36" foam core board
- Glue Dot Dispenser lets families place photos & other memorabilia as they see fit.
- Glue dots can rub off foam board and back of photos cleanly
- Photos can be easily removed from solvent-free glue dots
- Easy dismounting allows families to take full board home with them, or return photos to individual family members
- System comes complete with materials for mounting up to 2,000 photos:
 - Glue dot dispenser and extra refill
 - Box of 250 traditional self-stick photo mounting corners
 - 25 foam core boards (24" x 36") to get started
 - Clip frame
 - Optional choice of hardwood or metal easel.

FAMILY MEMORIES SYSTEM

CC 1280-00	Basic Display System (no easel)
CC 1280-10	Display System with Brass Easel
CC 1280-22	Display System with Brass/Oak Easel
CC 1280-36	Display System with All-Wood Easel
	(your choice of light or dark finish)



Glue Dot Dispenser for easy mounting and dismounting of memorabilia.

SEPARATE EASELS

CC 1195-22	Oak/Brass Easel
CC 1195-10	All Brass Easel
CC 1195-36	All Wood Easel (choice of finish)
CC 1196-10	Small Table Top Brass Easel

ACCESSORIES

CC 1282-25	24" x 36" Foam Core Boards
	(Quantity Discount Available on Boards)
CC 1283	Glue Dot Dispenser
CC 1284	Refill for Glue Dot Dispenser
CC 1285	250 Photo Mounting Corners

Wide variety of metal and hardwood easels available.



1	,	
CC1300-95	Emblems with 18"x16" display board (gold	CC95-12
	frame, green matting)	CC95-13
CC95-SET	Full set of emblems (without display board)	CC95-14
Individual Em	blems	CC95-15
CC95-01	U.S. Air Force Emblem	CC95-16
CC95-02	U.S. Army Emblem	CC95-17
CC95-03	U.S. Coast Guard Emblem	CC95-18
CC95-04	U.S. Marine Corps Emblem	CC95-19
CC95-05	U.S. Navy Emblem	CC95-20
CC95-06	American Flag Emblem	CC95-21
CC95-07	American Legion Emblem	CC95-22
CC95-08	American Legion-Auxiliary Emblem	CC95-23
CC95-09	Disabled American Veterans Emblem	CC95-24
CC95-10	Eastern Star Emblem	CC95-25
CC95-11	Elks Emblem	

MAGNETIC SERVICE EMBLEMS

5 pieces for individual emblems)

2	EMT Emblem
3	Fire Department Emblem
1	Jaycees Emblem
5	Kiwanis Emblem
5	Knights of Columbus Emblem
7	Lions Emblem
3	Masonic Emblem
)	Moose Emblem
)	U.S. Postal Service Emblem
!	Red Cross Emblem
2	Shriners Emblem
3	Unico Emblem
t .	VFW-Ladies' Auxiliary Emblem
5	"In Loving Memory" Emblem (1"x7")

Our exclusive Clip-Frame design

makes adding or removing foam core displays quick and easy.

Emblems covering 24 different organizations. All emblems are 2" in diameter, multi-colored with foil background. Full sets include 1"x 7" "In Loving Memory" emblem. (minimum order

44

Outdoor/Indoor Bulletin Board Cabinets

BULLETIN BOARD WITH LOCKING PLEXIGLAS DOOR



Made in our own factory, these are some of the highest-quality, most durable bulletin board systems on the market. And with so many sizes, styles and options, you're sure to find the ideal board for every location in your facility. All feature a heavy-duty extruded Aluminum 31/2" deep frame with set-in Plexiglas door, lock and key. You can opt for either a permanent corkboard back, or a removable groove-board letter panel that makes changing messages easy. You can even order a separate groove-board that inserts in front of the corkboard back, to instantly

convert from one style to the other. Door



Letter panels slip in and out quickly for convenient changes to your message.

27" x 34"

33" x 34"

21" x 34"

27" x 34"

27" x 46"

21" x 44"

features full-length hinge for many years of excellent service. Your choice of Satin Aluminum or Bronze finish. Available in models for indoor or outdoor (weatherproof) use. AA43 Can also be made with custom permanent header panel, for display

30" x 36"

36" x 36"

48" x 36"

60" x 36"

60" x 48"

72" x 48"

BETH JUDEA TEMPLE

600 EM

1

2

2

2

3

in 60" x 48" size with optional groove-board panel of your institution's name or any other message. Choose from stock

sizes and models listed in the chart below. Custom sizes also available on request.

A COMPANY OF A COM	sizes and models listed in the chart below. Custom sizes also available on request.					
	AA44	Indoor-only model, in Satin Aluminum or Bronze finish (Bronze extra), with removable				
CHAPEL A		black Wool felt groove-board standard. Optional colored felt groove boards available				
		Dark Brown, Burgundy, Navy, Royal Blue	e, Medium Blue,	Dark Green,	Kelly Green, Olive,	
JAMES BOWMAN ST. JAMES CHURCH		Gold, Rust, Red and Yellow.				
ST. JOSEPH CEMETERY	AA48	Outdoor model, in Satin Aluminum or				
9:00 A.M. TUESDAY		Bronze finish (Bronze extra), with				
CHAPEL B		removable black vinyl groove-board. Sizes and Configura				
ROBERT LARAME	AA43	Indoor-only model, in Satin Aluminum		groove board		
ST. GERTRUDE'S CHURCH		or Bronze finish (Bronze extra), with	width x height	<u># of doors</u>	insert panel size	
HOLY ROSARY CEMETERY 11:00 A.M. FRIDAY		corkboard back.	18" x 24"	1	15" x 21"	
11000 A.St. FRIDAY	AA38	Outdoor model, in Satin Aluminum or	24" x 30"	1	21" x 28"	
		Bronze finish (Bronze extra), with cork-	24" x 36"	1	21" x 34"	
		board back.	30" x 36"	1	27" x 34"	

AA48, in 24" x 36" size

onze finish (Bronze extra), with corkboard back.

Note: To order any of these products, please specify: 1) item number (from list above); 2) size and number of doors (from chart at right); 3) finish (Satin Aluminum or Bronze); 4) optional header board wording, if any (and note whether you prefer white background with black letters or black background with white letters).

AA46 Optional Groove board panel to fit in corkboard models (specify size, indoor or outdoor use, and, for indoor boards, color)



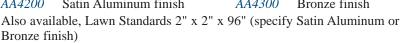
AA4200 Satin Aluminum finish Bronze finish)

OUTDOOR BULLETIN BOARD WITH ILLUMINATED HEADER PANEL

An exceptional combination of durability and beauty. Solid metal 5" deep frame in your choice of Satin Aluminum or Bronze finish. May be wall-mounted or mounted on option-

al 96" tall lawn standards. Removable Black vinyl-covered letterboard. Available in three sizes — 43"x 33", 47"x 36", and 60"x 42" (Custom sizes also available on request.). Ample $1\frac{1}{2}$ " and 2" letter assortment included at no charge. When

ordering, specify permanent wording for header panel. AA4300 Bronze finish





Groove-Board Directories



Save valuable time in answering questions and directing visitors. Sizes vary, so you can choose the appropriate directory for every location throughout your facility. Directories are manufactured in our own plant, for exceptional quality control. Finest quality background is grooved every ¹/₄" and covered with 100% pure wool black felt. Colored felt or fade-proof Koroseal also available at small additional charge. Colors available: Dark Brown, Burgundy, Navy, Royal Blue, Medium Blue, Dark Green, Kelly Green, Olive, Gold, Rust, Red and Yellow.

15" X 20" ANNOUNCEMENT BOARD WITH ILLUMINATING LAMP AA41/2500

100% pure wool felt grooved background. Triple-plated all-metal stand. Full 65" tall. Board has sufficient space to accommodate four service announcements. Also available without lamp.

ANNOUNCEMENTS

A

в

C

PARLOR

PARLOR

PARLOR

AA41/2500-9

AA41/2500-8

with Walnut framed announcement Chrome finish stand with Chrome framed announcement

Antique Bronze finish stand

AA10-300

Recommended quantity 300 1/2" molded letters in free compartment box

20"X 30" DELUXE ANNOUNCEMENT **BOARD WITH ILLUMINATING LAMP**

AA50 Tall, substantial stand and extra-large board area makes this directory ideal where multiple listings are needed. Triple-plated all-metal stand with heavy base and two 2" diameter posts. Overall height 72". Includes 18" reflector lamp with turn switch. Optional plexiglas front with letter panel removable from back (extra, please specify). Also

available w	ithout lamp.
AA50-8	Antique Bronze finish stand with
	Walnut framed announcement
AA50-9	Chrome finish stand with Chrome
	framed announcement
AA50-10	Brass finish stand with Walnut framed announcement

AA10-300 Recommended quantity 300 - ³/₄" molded letters in free compartment box

INDIVIDUAL LAYOUT ROOM IDENTIFIER

AA60 Identify each chapel by placing this stand in front of each room entrance. 15"x12" directory on stand with sturdy base. Overall height 46". Free room identification (such as PARLOR A or ROOM B) in 1" letters (10 letters maximum). AA60-8 Antique Bronze finish stand with Walnut framed announcement (optional double-face frame available. extra) AA60-9 Chrome finish stand with Chrome framed announcement AA60-10 Brass finish stand with Brass framed announcement AA60-B0 Directory with wall hangers only; no stand Specify Brass, Chrome or Walnut frame

```
AA10-300 300 - 1/2" molded letters in
          free compartment box
```

ANNOUNCEMENTS TARLOR PARLOR . PARLOR ARLOR PARLOR and the AA55

20" X 30" SPECIAL DELUXE ANNOUNCEMENT BOARD

ANNOUNCEMENTS

D

PARLOR . A

PARLOR 8

PARLOR

PARLOR

PARLOR

PARLOR

AA55

Similar to above, with modern all-Aluminum stand design, featuring two 1" square tubing & sturdy base. Also available without lamp.

Satin Aluminum finish stand with Satin Chrome framed announcement AA10-300 300 - 3/4" molded letters in free compartment box

DIRECTORIES

15" X 20" DELUXE **ANNOUNCEMENT BOARD WITH ILLUMINATING** LAMP

AA41/421


Similar to above, with more contemporary stand design. Also available without lamp. AA41/421-8 Antique Bronze finish stand with Walnut framed announcement AA41/421-9 Chrome finish stand with Chrome framed announcement AA41/421-10 Brass finish stand with Walnut framed announcement

300 - 1/2" molded letters in AA10-300 free compartment box

Groove-Board Directories

WALL-MOUNT DIRECTORIES

So many sizes and options! Same high-quality construction as stand directories on previous page, but in a wide variety of wall-mount forms. Each model available in the following sizes (please specify) : 15"x12", 15"x 20", 18"x 25", 18"x 35", 20"x 30", 25"x30", 28"x 40". Custom sizes also available. All sizes may be ordered with grooves running in either direction for horizontal or vertical mounting; if not specified, grooves will run along first listed dimension (width). Optional colored felt or fade-proof Koroseal back-



AA41

AA 10 BLOCK 20 roman art SIZES 2 TO 1/2 INCH COLOR

LETTERS AND LETTER SETS

Letter sets consist of an appropriate assortment of 300 letters, in compartment storage box. All styles available in 1/2", 3/4", 1", 11/2" and 2" sizes. The following symbols can be included in 300 letter sets on special request only:

- Dash (—) • Percent (%)
- Dollar (\$) • Period (.)
- Comma (.)
- Molded Gothic Block (White) AA10
- Roman Art (White) AA20

Individual letters and special symbols also available separately, in multiples of 10, minimum order 100 letters total.

SPECIAL SYMBOLS AND ACCESSORIES

- AA13 $2\frac{1}{2}$ molded arrows
- AA14 4" molded arrows
- AA15 Underline strips, 1/8' face width, total length 20" (may be cut to size)
- Pointing Hands AA16 AA17 Cardboard Letter Storage box 13½"x9½"x1½" (holds sizes up to 1")
- Cardboard Letter Storage box AA18 $19\frac{3}{4}$ "x13¹/₈"x2¹/₄" (holds sizes up to 2")
- Cardboard Letter Storage box AA19 24"x17¼"x1" (holds sizes up to 3") QUIET PLEASE
- AA25 Plastic Letter Storage box 18½"x13"x 3" (holds sizes up to 3")

"QUIET PLEASE" SIGN STAND

Another convenience to help provide a more thoughtful service. Beautiful Brass or Bronze finished stand available with Walnut-Grained Formica sign. "QUIET PLEASE SER-VICE IN PROGRESS" is standard warning. Comes in single face or double face. Special wording available at extra cost (add SW to Item Code Number when ordering). Antique Bronze Stand, single face *CC563-8* CC563-8D Antique Bronze Stand, double face Brass Stand, single face CC563-10 CC563-10D Brass Stand, double face

grounds available (extra). Letter sets should be ordered separately. AA40C Chrome frame, open face AA41W Walnut frame, open face DIRECTORY AA41B AA42C CHAPEL A MARY DAVIES AA42WCENETERY AA42B CHAPEL B AA47C JAMES SMITH AA47W

Brass frame, open face Chrome frame, glass front, removable back Walnut frame, glass front, removable back Brass frame, glass front, removable back Chrome frame, open face, frontremovable letter panel (indoor use only)

Walnut frame, open face, frontremovable letter panel (indoor use only)

REPLACEMENT BULLETIN BOARD INSERTS

Renew the look of your present bulletin board frame with a new grooveboard insert. Available in any size desired. Comes with black wool felt background (standard) or optional colored wool felt or fade-proof plastic Koroseal background (extra). Price based on total square inches. Available with or without metal binding. Minimum order required, see price list for details.

- AA45 Standard Black insert, no binding (slips into your frame)
- Standard Black insert, with metal binding (slips into AA46 your cabinet)

PORTABLE LETTER BOARD

The CP series features bright chrome framing surrounding a quality 20"x14" felt covered letter panel. Single pedestal is adjustable to maximum height of 66". Available with or without a Plexiglas front. Also available with colored felt or fade-proof Koroseal plastic background (extra charge).

CCP300 includes Plexiglas front CCP3 Open face





SERVICE IN PROCRESS

AA25

DIRECTORIES

47

Pascal Candles

PASCAL CANDLE TUBE CONVERSION KIT

These unique kits allow you to convert your candlesticks from traditional-style Sanctuary Lamps. Conversion kit permits easy installation or removal of Pascal tube. (Candlesticks and Pascal tubes sold separately.)

CC7200 Pascal Conversion Kit

PASCAL CANDLE TUBE

Features an interior spring tube which presents uniform height appearance. No dripping. Easily applied to any candlestick or candelabra. Supplied with adapter hardware to replace existing candle socket.

m



Candles are easily inserted into the interior spring tube by lifting off the bronze burner. All tubes are supplied with bronze

Candle tubes supplied plain, or with optional symbols at left (extra, specify symbol A or B)

	tube size	candle size
CE2CT24	2¼"x24"	1½"x16½"
CE2CT36	2¼"x36"	1½"x16½"
CE3CT10	3"x10½"	1½"x5½"
CE3CT24	3"x24"	1½"x16½"
CE3CT36	3"x36"	1½"x16½"
CE55342-4	1½"x16½" Can	dles for above
	(2/pack)	
CE5031-6	1½"x9" Olivaxi	ine Candles
	(18/case)	

SLIP-ON SIGNS

These versatile signs measure 12" x 4" and come in a variety of finishes. Nonwarping black felt grooveboard accommodates all size



letters. (Colored felt available at slight extra charge.) Free 1" letters to identify room (specify letters). For additional letters, see previous page. Specify mounting (flush, right or left) for single-face models.

- AA30 Walnut or Chrome Binding (available single-face only)
- AA31 Deluxe Walnut (specify single-face or double-face)

C

STEARIC MOLDED CANDLES

16½"x1½" CE55352-2 carton of 2 candles,

25½"x1½"

33½"x1½"

CE55362-2 carton of 2 candles,

CE55342-4 carton of 2 candles,

Calvary Brand

PARLOR

LOUIS

CUMBO

- AA33 Stainless Steel Binding (specify single-face or double-face)
- AA34 Brass Binding (available single-face only)



on New Bostonian candlestick with CE2CT24 Pascal tube with Symbol A attached



socket & burner.

48

OTHER

Mortuary Candles

CE1001



REMEMBRANCE LITES

Remembrance Lite Fixture with round centered ground spike and Latin cross finial CE1002

Remembrance Lite Fixture with offset ground spike and Latin cross finial CE1003

Remembrance Lite Fixture with self-standing base, wedge anchor and Latin cross finial (not shown) CE1004 Same as CE1002 but with 3-bar cross finial **CE30** Replacement ruby cylinder for

Remembrance Fixture CE-17

Code #797 Outdoor Remembrance refill candles (24 per carton) 8" x 2½"



RUBY VIGIL **GLASSES**

CE1500



MORTUARY CANDLES

Three sizes in one style have noncombustible, unbreakable lightweight plastic containers and are packed 24 or 48 to a case. Clear or ruby contai

15 hour

containers.		
CE9-P-24	Clear plastic 4"x2½"	24/case
CE9-P-48	Clear plastic 4"x2½"	48/case
CE12-P-24	Clear plastic 5½"x2½"	24/case
CE15-P-24	Clear plastic 8"x2½"	24/case
CE9-PR-24	Ruby plastic 4"x2½"	24/case
CE9-PR-48	Ruby plastic 4"x2½"	48/case
CE12-PR-24	Ruby plastic 5½"x2½"	24/case
CE15-PR-24	Ruby plastic 8"x2½"	24/case



MORTUARY CANDLE IN GLASS CE3-24 Crystal only,

24/case

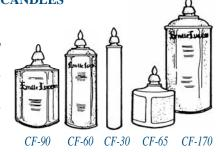
description



QUALITY VOTIVE LIGHTS CE703 10 hour CE701 15 hour

BEESWAX LIQUID PARAFFIN OIL CANDLES

CF-90 5¼"x2¾" burns 90 hours CF-60 5³/4"x2¹/4" burns 60 hours CF-30 6¾"x1½" burns 30 hours CF-65 3³/4"x2³/4" burns 65 hours *CF-170* 7"x3¹/₈" burns 170 hrs.





REPLACEMENT RUBY MORTUARY GLASSES

	description	<u>top</u>	height	oottom	
CBFB-1	Flat closed bottom, flare top	5 1/8"	8 ¾"	35/8"	CB521
CBFB-2	Flat 1 ¹ / ₄ " open bottom, flare top	5 1/8"	8 ¾"	35/8"	CB520
CB513	Flat open bottom	3 ¼"	7"	3 ¼"	CB518
CB512	Flat open bottom	3 ½"	9%"	3 ½"	CB336RB
CB840	Flat open bottom	4"	8"	4"	CB520H

	description	top	height	<u>bottom</u>
	Round closed bottom, flare top	5 1/8"	8 ¾"	35/8"
	Round closed bottom, flare top	4 %"	7 ¼"	35/16"
	Open bottom, flare top	5 1/16"	9 ¼"	41/16"
RB	Open bottom, Engraved Cross	4"	10"	4"
Η	Open bottom, flare top	4 %"	6 %"	31/16"

Molded Columns and Stands

Ideal as decorative accents for your facility, these durable yet lightweight stands and columns are molded from a durable, lightweight polymer that won't crack, dent or break. Usable either indoors or outdoors, they're maintenance-free, easy to clean and are offered in White or Marble



ROMAN COLUMNS AND URNS

Typically furnished in white. For marble, add MB to product number.

CE-P 624	Column 24" high, 7" diameter, 11¼" sq. cap
CE-P 632	Column 32" high, 7" diameter, 11¼" sq. cap
CE-P 640	Column 40" high, 7" diameter, 11¼" sq. cap
CE-P 670	Column 70" high, 7" diameter, 11¼" sq. cap
CE-P 911	Urn 11" high, 14" diameter 9" opening, 6" deep
CE-P 913	Urn 13" high, 13" diameter 9" opening, 6" deep
CE-P 914	Urn 14" high, 13" diameter 8" opening, 6" deep
CE-P 919	Urn 19" high, 16" diameter 10" opening, 7" deep

CE P 911

CE P 913



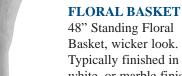
IONIC COLUMNS AND URNS

Typically furnished in white. For colors, add MB (marble) to product number.

CE P 720	Column 19" high x 10 ¹ / ₂ " diameter
CE P 730	Column 30" high x 101/2" diameter
CE P 740	Column 38" high x 10½" diameter
CE P 8206	12" square cap, 5" high
CE P 8207	12" x 15" Doric cap, 5" high
CE P 914	Urn, 14" tall, 13" diameter,
	8" opening, 6" inside depth
CE P 919	Urn, 19" tall, 16" diameter,
	10" opening, 7" inside depth



CE P 914



white, or marble finish, please specify MB after product name.

CE P 349 48" Floral Basket

CE P 640 CE P 632

CE P 624

CE

P 919

CE P 670

CE P 349

Floral Display Systems

SQUARE NESTING BASKET STANDS Heavy gauge wire nesting basket stands are electrically welded and cross-braced for rigidity and extra support. Available in your choice of Green polyester powder coat or Gold epoxy powder coat. Top has a flat metal steel plate welded to give more support. Legs are curved at feet for extra stability. Stands nest one into the next so they can be stored in only 16 inches of space. Nine sizes available - 7", 13",

19", 25", 31", 37", 43", 49", and 55" high.

	Green	Gold
Set of nine-in-one	CB1001-9	CB1102-9
Set of five smallest sizes	CB1001-5	CB1102-5
Set of four largest sizes	CB1001-4	CB1102-4
Individual Stand 7" high	CB1001-7	CB1102-7
Individual Stand 13" high	CB1001-13	CB1102-13
Individual Stand 19" high	CB1001-19	CB1102-19
Individual Stand 25" high	CB1001-25	CB1102-25
Individual Stand 31" high	CB1001-31	CB1102-31
Individual Stand 37" high	CB1001-37	<i>CB1102-37</i>
Individual Stand 43" high	CB1001-43	CB1102-43
Individual Stand 49" high	CB1001-49	CB1102-49
Individual Stand 55" high	CB1001-55	CB1102-55



BRASS-PLATED ROUND BASKET STANDS

Similar to above, made of heavygauge Steel wire with round solidsteel top and durable electroplated Brass finish. Seven sizes,

from 8" to 32" high, nest in 15 square inches of space.

CB1304-7 Set of seven-in-one *CB1304-5* Set of five smallest sizes CB1304-8 Individual Stand 8" high CB1304-12 Individual Stand 12" high CB1304-16 Individual Stand 16" high CB1304-20 Individual Stand 20" high CB1304-24 Individual Stand 24" high CB1304-28 Individual Stand 28" high CB1304-32 Individual Stand 32" high



OTHER



WALL CHANNEL

Available in either Black or Gold anodized aluminum. Six feet long with three retractable spray points and nine shelf pins.

Will fit between paneling in Flower Rooms,

Chapels or Slumber Rooms. Can also be fastened flush to wall; protrudes only ½" to %". Optional 8" x 12" channel shelves also available. *CE-6B* Wall Channel

> Rack, 6' long, Black

Channel Rack Shelves

Wall Channel Rack, 6' long, Gold **TYPE O STAND**

Display up to five baskets in just 22 inches of floor space. Available in two fixed sizes and two adjustable sizes.

<i>CE O-3</i>	set including 42" to 73" stand	42754241100
0200	with three 18" attachments	õ
CE O-4	set including 53" to 96" stand	
	with four 18" attachments	H
CE O-3ADJ	Stand with	
	adjustable	
	height 42" to	
	73"	1
CE O-4ADJ	Stand with adjustable	100000
	height 53" to 96"	1
CE O-5-40	Fixed 40" height stand	
CE O-6-52	Fixed 52" height stand	
CE O-1-18	18" Attachments	
CE XL-2513	Carrying Bag for CEO-3	
	or CEO-5	
CE XL-2514	Carrying Bag for CEO-4	
	or CEO-6	
	-	

LADDER RACKS

CE-6G

CE-66

The elegance and simplicity of this sturdy display rack allows you to use it in any setting, from casual to formal. Constructed of polished gold-anodized aluminum tubing with wood-grain finished shelves, this ladder rack is available in three sizes, and has an optional extension that quickly and easily adds additional display space.

CE XL-1251 46" ladder with three shelves CE XL-1252 63" ladder with three shelves & extension 75" ladder with three shelves & extension CE XL-1255 22" extension with one shelf *CE XL-1253* CE XL-1257 8" x 12" shelf large 8" x 18" shelf CE XL-1259 CE XL-2625 carrying case for two 46" ladders and shelves CE XL-2627 carrying case for two 63"


or 75" ladders and

shelves

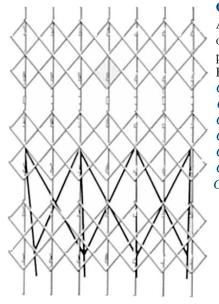
MAGNETIC CASKET SPRAY HOLDER

18" x 14" treaded rubber pad with three magnetic strips that secure pad to contour of casket. Chromium-plated spikes on top of pad hold floral spray firmly in place. Waffle pattern resists movement on wood or cloth caskets.

CE RJ1670







ORIGINAL POPULAR A-RACKS

Available in three widths -30", 50" and 70", each with optional 30" height extensions. Spray hooks hold floral pieces securely; spring conceals hook when not in use. Folds flat for easy storage.

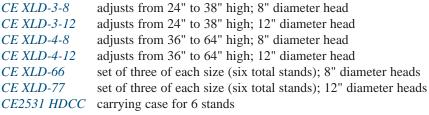
CE A-30	62" high x 30" wide
CE A-3-1	30" high x 30" wide height extension
CE A-50	62" high x 50" wide
CE A-5-1	30" high x 50" wide height extension
CE A-70	62" high x 70" wide
CE A-7-1	30" high x 70" wide height extension
CE A-CASE	carrying case for A Racks




TYPE D STANDS

Available in 2 adjustable height ranges. Four legs with rubber feet to protect floor surfaces. 8" and 12" diameter round heads are interchangeable.

CE XLD-3-8 CE XLD-3-12 CE XLD-4-8 *CE XLD-4-12* CE XLD-66 CE XLD-77





TYPE G ADJUSTABLE STANDS

Three different sizes. Accordion heads tilt to any angle. Holds baskets or spray. Rubber feet on legs. Folds for easy storage.

CE G-1	adjusts from 27"
	to 44" high 🛛 💥
<i>CE G-2</i>	adjusts
	from 37"
	to 60"
	high
CE G-3	adjusts
	from 47"
	to 74"
	high
CE G-13	set of
	2 of each size
CE G-30	set of six 40" to 74"
	adjustable stands
CE G-6	Carrying case for six
	stands

CASKET SPRAY FLORAL RACK

Expandable design permits floral display over full open caskets or 1/2 couch caskets. Rack is all-aluminum, Gold-anodized with 2 black vinyl-coated adjustable grips. Three large prongs hold

spray with absolute security regardless of rack angle. Rack expands to a full 50" to hold the largest sprays. Folds to 4" for minimal storage.

CB 1420-10 Open Casket Lid Spray Rack — Gold Anodized CB 1430-CASE Carrying & Storage Case for Casket Spray Floral Rack

Literature Racks and Card Holders

Make sure everyone interested has access to your educational or promotional brochures. Place these handy racks in your lobby, reception area, office, or wherever people congregate.



SINGLE TIER MULTIPLE-BROCHURE RACK

Same as multiple tier rack at right, but with a single tier to hold one

layer of brochures. 17%" W x 7¾" H x 3¼" D.CC1781Single Tier Multiple-Brochure Rack

SINGLE ITEM LITERATURE RACK


"Take One" embossed in black. 5½" W x 4"H x 3" D. Literature opening: 4½" W x 1½" D. CC1783 Single Item Literature Rack





CLEAR CARD HOLDER

Plexiglas pocket 5" W x 3½" H x 1" D. Comes with angle mount or flat mount (*please specify*). *CC294* Clear Card Holder



MULTIPLE TIER, MULTIPLE-BROCHURE RACKS

1" deep pockets hold just about any kind of literature. Clear Plexiglas face with smoke Plexiglas® sides. 17%" W x 8½" H x 4½" D.

CC1782	Two-Tier Multiple Rack
CC1782-3	Three-Tier Multiple Rack (not shown)
CC1782-4	Four-Tier Multiple Rack (not shown)



MASS CARD HOLDER

Same as CC297 below left, with "Mass Cards" engraved at base. Flat mount only. CC296 Mass Card Holder



TWO POCKET RACK 8" W x 5" H x 2½" D. Individual pockets are 4½" W x 1" D. *CC1784*

Two Pocket Rack



METAL CARD POCKET

Available in Brass, Bronze or Chrome plating. Comes with suction cups or screws for mounting (*please specify*). 4%" W x 1½" D x 3" H. *CC2284* Cast Metal Card Pocket



MEMORIAL CARD HOLDER

Plexiglas pocket 6" W x 3½" H x 3" D. Individual pockets are 5½" W x 1½" D. "Memorial Cards" engraved at base. Flat mount only. *CC297* Memorial Card Holder





WOOD RESERVED SEAT SIGNS

The popular wood "reserved seat" sign is now back in production. Made from solid natural Walnut, with leaded ears covered in maroon corduroy that form-fit onto chairs or pews. Wording is on metal plate with Satin Aluminum lettering on black background. Three wordings to choose from:

CC300 CC301 CC302 "Reserved Family"



Made from cast aluminum in natural polished chrome-like finish, with leaded ears covered in maroon corduroy that form-fit onto chairs or pews. Polished Aluminum lettering on black background. Three wordings to choose from.

> *CC405-R* "Reserved" *CC405-F* "Reserved Family" *CC405-P* "Reserved Pallbearer"



FAMILY

RESERVE



GOLD-PLATED RESERVED SEAT SIGNS

- Similar to above, but with highly-polished gold finish.
- CC406-R CC406-F CC406-P CC303

VELVET RESERVED

CC3311-R "Reserved" *CC3311-F* "Reserved Family"

Velvet signs with gold lettering.

CC3311-P "Reserved Pallbearer"

SEAT SIGNS

"Reserved" "Reserved Family" "Reserved Pallbearer" Replacement ears



Deluxe signs with gold lettering, rope and trimming. CC4411-R "Reserved" CC4411-F "Reserved Family" CC4411-P "Reserved Pallbearer"



RESERVED

PALLBEARERS

RESERVED

Help your guests know which pews or other areas are available and which are reserved for others. $\frac{1}{2}$ " diameter roping finished with tassels can be moved to reserve any pew or group of pews. For more permanent applications, $\frac{3}{4}$ " roping can be fitted with Brass or Chrome hook ends, to latch onto matching wall plates. All roping is made of heavy lustrous rayon and cotton, available in any length (*priced by lineal foot, please specify*). Either size is available in maroon, white, red, gold, green and blue.

PEW RESERVATION

ROPING SYSTEMS

 CEPR-50
 ½"

 CEPR-51
 tax

 CEPR-75
 ¾"

 CEPR-80-10
 hc

½" roping for tasselstassels only¾" roping for hook endshook ends, Brass

CEPR-80-9 hook e CEPR-81-10 matchi plate, 1 CEPR-81-9 matchi

hook ends, Chrome matching wall plate, Brass matching wall plate, Chrome



Complete unit consists of embroidered panel with "Reserved" in 2" letters, 2 wall plates, 2 hook ends and up to 24" of ³/₄" roping. Available in your choice of red, maroon, white, blue, green, or gold. *CEPR-90* "Reserved" Panel and Rope set OTHER

Traffic Control



PORTABLE SELF-FOLDING TRAFFIC GUIDES

Lightweight with built-in carrying handle for easy portability. Folds flat when not in use. 24" high x 10" wide. Chromeplated metal legs with rubber tips. Sets of five include free wall bracket for convenient storage. Your choice of message or blank.

CB 6401-5	set of five "Please No Parking Funeral" signs
	with wall bracket
CB 6402-5	set of five "Funeral Parking Only" signs with
	wall bracket
CB 6407-5	set of five "No Parking" signs with wall
	bracket
CB 6406-5H	set of five "No Parking" signs with Handicap
	symbol and wall bracket
CB 6408-5	set of five blank signs with wall bracket
CB 6401-1	individual "Please No Parking Funeral" sign
CB 6402-1	individual "Funeral Parking Only" sign
CB 6407-1	individual "No Parking" sign
CB 6406-1H	individual "No Parking" signs with Handicap
	symbol
CB 6408-1	individual blank sign





POLYVINYL TRAFFIC CONES

Light weight traffic cones are ideal for controlling the flow of traffic. Your choice of 18" or 28" high in Solid Federal Orange. Blank- No Wording.

CB 6415-1818" Polyvinyl Traffic ConesCB 6420-2828" Polyvinyl Traffic Cones

HAND-HELD STOP SIGNS

The perfect sign to control traffic. Hand-held sign is made from lightweight aluminum. Octagon shape. Red enamel with white lettering. Two sizes — 10" or 18"

- *CB6403-10* 10" sign with "STOP FUNERAL" silkscreened on both sides
- CB6403-18 18" sign with "STOP FUNERAL" silkscreened on both sides

CB6404-18 18" sign with "PLEASE TURN ON BRIGHT LIGHTS" silkscreened on both sides

CB6406-18 18" sign with "PLEASE TURN ON BRIGHT LIGHTS" silkscreened on one side and "STOP FUNERAL" on other side



PARKING METER COVER

Blue heavy-duty fabric with white lettering, slips easily and securely over standard parking meters.

- CE1730 Parking Meter Cover with "Reserved" message
- CE1732 Parking Meter Cover with "Funeral" message



Funeral Procession Aids

MAGNETIC IDENTIFICATION SAFETY MARKERS

Designed and manufactured especially for funeral procession use. *CE10120* White with Black Lettering

FUNERAL

CE10122 Amber with Black Lettering

FUNERAL MA

MAGNETIC VEHICLE SIGNS

Attaches to most vehicle doors quickly and securely.CE185224" x 6" Yellow sign with Black LetteringCE185324" x 6" White sign with Black LetteringCE185416" x 3" Yellow sign with Black LetteringCE185516" x 3" White sign with Black Lettering



FUNERAL

MAGNETIC FUNERAL FLAGS

Flx-A-Post Magnetic Funeral Flags have a rust-proof shaft and a round plastic-covered base that will hold on all metal and many vinyl-covered car tops. Contact area is specially-prepared to prevent scratching of car surface. Choice of any

small stock banner ($6^{"} \times 9^{"}$) on right.

CE 1903	Flexo-flag, nylon banner, spring shaft,
	magnetic base.
CE 1905	Flag carrier
CE 1906	Flag carrier with handle (holds 2 dozen
	flags)
CE 1907	Banners only (order by number at right)
CE 1908	American Flag small banner (6" x 9"),

- *CE 1909* American Flag small banner (6' x 9'), nylon, with magnetic base and staff *CE 1909* American Flag small banner (6'' x 9'')
- only *CE-LEAD* Large 9½" x 17" Banner (order by num-
- ber at right, adding "L" at end of product number), including double magnetic base
- *CE-AMN* Same as above, with nylon American Banner, includes double magnetic base
- *CE-AMC* Same as above, with cotton American Banner, includes double magnetic base
- CE 1902-N Nylon American Banner only, 9½" x 17"
- CE 1902-C Cotton American Banner only, 9%" x 17"
- *CE 1902-L* Stock Lead Car Banners only, 9½" x 17" (order by number at right)



REVOLVING WARNING LIGHT

Bright, 55 watt halogen light revolves at 175 rpm to signal to other traffic that a funeral procession is under way. Includes 10 foot cord to plug into vehicle's cigarette lighter for power. Attaches to vehi-

cle with included magnet, or may be with window bracket (shown). Other styles also available. CEFB-3 Warning Light CEFB-3WB Warning Light with window bracket, zinc coated for weather resistance. with protective pad for window



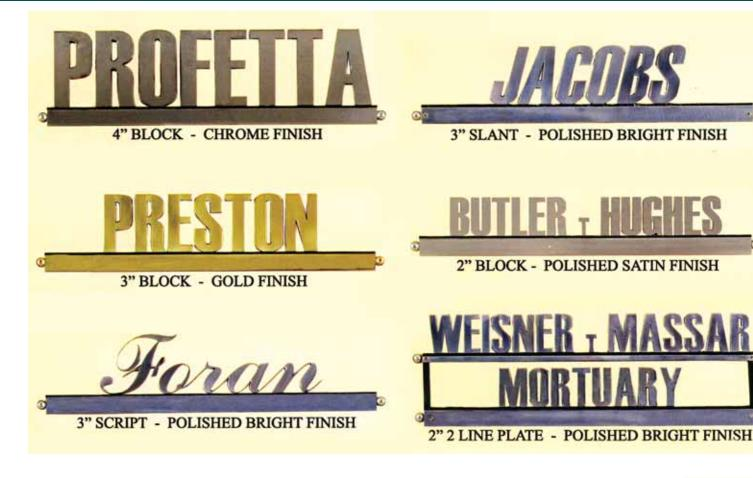
STOCK BANNERS

CE-N-1"Funeral" in white, purple background "Funeral" in white, orange background CE-N-3*CE-N-2* "Funeral" in purple, white background "Funeral" in black, orange background *CE-M-2* CE-J-1 Star of David in white, purple background CE-J-3 Star of David in white, orange background *CE-J-2* Star of David in purple, white background CE-J-4 Star of David in black, orange background "Funeral" in white cross, purple background *CE-O-1* "Funeral" in white cross, orange background CE-IL-1 "Funeral" in purple cross, white background *CE-M-1 CE-M-3* "Funeral" in black cross, orange background *CE-M-4* Solid black cross, orange background

CE-M-4

57





ALUMINUM NAME PLATES

A distinguished way to positively identify your vehicles. Available in Polished or Satin standard finished. Letters come with edges and back painted black. Unless otherwise specified, all plates come standard vice mounting. There are many custom styles, including Bright Chrome and Brass Plated Name Plates available for an extra charge.

OPEN LETTER STYLES

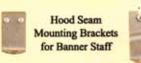
CB NP 20	2" Block, Standard or Slant
	Maximum 21 letters & spaces per plate
CB NP 30	3" Block, Standard or Slant
	Maximum 13 letters & spaces per plate
CB NP 40	4" Block, Standard or Slant
	Maximum 11 letters & spaces per plate

Custom Script Style available for an extra charge.



MOUNTING BRACKETS

CE NP 101 BRK4 ConcaveVise Mounting BracketsCE NP 102 BRK2 Flat ViseMounting Brackets



HOOD SEAM STYLE MOUNTING BRACKET

 CD FS 40144
 Lincoln

 CD FS 40165
 Cadillac Year 2006 - up

 CD FS 40143
 Cadillac Year 2000 - 2005

 CD FS 40145
 Cadillac Year 1997 - 1999

 (Please specify left or right mounting bracket.)

FLAG STAFFS AND PINS

CD FS 40130	12" Flag Staff
CD FS 40135	Flag Staff Mounting Pin



GROOVE BOARD HEARSE NAME PLATE

Change the name simply by changing letters. Stainless Steel binding with generous lip for window mounting. Black Felt standard. Two sizes available (*not shown*).

CC 4GB-2424" x 4" Groove Board Name PlateCC 4GB-2727" x 4" Groove Board Name Plate


OTHER

Miscellaneous Needs

EXTENSION BABY CASE

Enables you to use your personal car, eliminating the necessity for a hearse. Made of heavy plywood veneer, covered with black Leather-ette & chrome- plated hardware for added support & protection.

Exclusive two-han-



dle feature for proper balance when extended. Closed case is 27" long x 11½" wide x 9½" deep. Simply loosen one thumb screw to extend case to 48". Interior is lined with waterresistant material.



CB499 Extension Baby Case

MOURNER'S ARM BAND

Black satin arm band with stretch elastic. 8" x 3" band with 4¼"x¾" black stretch material. *CB1227-12* Mourner's Arm Band





A perfect aid to enhance the face of

the deceased. Will also highlight the interior of the casket. Hangs on the casket lid. No bolts or clamps are needed. Comes with two colored bulbs giving a soft tinted effect. 8 foot cord. Polished brass finish.

- CB 645 Facial Lamp with T-10 bulbs Magenta
- CB T-10 Magenta bulb
- *CN 646* Carrying bag, black soft vinyl bag
- CN 647 Hard carrying case, black leatherette cove





CN 647

CN 646



SPECIALTY LIGHT BULBS

Church & Chapel stocks a wide variety of bulbs, including many hard-to-find types.

3-WAY MOGUL BASE BULBS

100-200-300 WATT BULBS *CB 100* Red Neck Bulb *CB 106* Blue Neck Bulb *CB 107* Pink Neck Bulb *CB 108* Purple Neck Bulb *CB 104* Soft White Bulb **TUBULAR BULBS WITH EDISON BASE** *CB 130* 25 watt 6" Clear Bulb *CB 131* 25 watt 6" Inside Frosted Bulb *CB 133* 40 watt 6" Clear Bulb *CB 134* 40 watt 6" Inside Frosted Bulb **EVECKED ELAME BUL BS**

FLICKER-FLAME BULBS

CB 140 3 watt bulb with 2³/₄" flame Candelabra base

CB 141 3 watt bulb with 3³/₄" flame Edison base

INSIDE REFLECTOR BULBS

Edison Base, Spot or Flood (used in ceiling fixtures) BR models feature Bulge-style reflectors CB 150 65 watt BR30 Flood Light Bulb CB 151 65 watt BR30 Spot Light Bulb CB 152 75 watt R30 Amber Bulb CB 153 75 watt R30 Blue Bulb CB 155 75 watt R30 Green Bulb CB 156 75 watt R30 Pink Bulb CB 157 75 watt R30 Red Bulb CB 158 75 watt R30 Yellow Bulb CB 159 75 watt BR40 Flood light Bulb CB 160 100 watt BR40 Flood light Bulb CB 161 100 watt BR40 Spot light Bulb CB 162 120 watt BR40 Flood light Bulb CB 163 120 watt BR40 Spot light Bulb CB 164 150 watt R40 Amber Bulb CB 165 150 watt R40 Blue Bulb CB 167 150 watt R40 Green Bulb CB 168 150 watt R40 Pink Bulb CB 169 150 watt R40 Red Bulb CB 170 150 watt R40 Yellow Bulb

Necessities and Niceties

VESTMENT STAND Display religious vestments with the dignity they deserve. This beautiful stand features smooth Brass tubing and a solid Walnut hanger on a sturdy 12" Brass finish base. Includes a Brass dish for accessories. CC565-10 Vestment Stand

COACHMAN'S UMBRELLA

Generously sized, these umbrellas are a thoughtful amenity to keep your guests comfortable during times of inclement weather. 100% nylon, supported by 16 sturdy ribs. A full 58" arc. Solid wood shaft, with comfortable straight acrylic handle. Available in Black, Grey, White, Wine, Royal Blue, Navy, Kelly Green, and Hunter Green. *CB 1388* Coachman's Umbrella *(specify color)*

HEAVY-DUTY "QUIET" CLOTHES HANGER

End the disturbing clanging of clothes hangers in your closet, with these long-lasting heavyduty hangers. Made of heavy-gauge wire for years of service, the hangers are coated with a generous layer of vinyl to muffle noise when struck.

CB 17-VT "Quiet" Clothes Hanger



FLORAL BAG

An ideal way to distribute personal effects from the deceased, or any other items you may want to give clients. Large 16" x 6" x 12" floral print bag is made of heavyweight 70# paper, and features a sturdy handle. Optional custom imprints available (extra charge).

CB B626 Fl

Floral Print Bag



PORTABLE FLAG STAND

Bright Brass tripod stand with flag case in either White or Cherry wood. *CC 8060-27* White Portable Flag Stand *CC 8060-21* Cherry Portable Flag Stand

COMBINATION UMBRELLA STAND

A considerate convenience for your patrons, especially during inclement weather. All-steel with Durable Gold Powder Coat Finish. Rack holds 9 traditional-size plus 9 compact umbrellas. Short shelf 9½" from top. Overall sizez: 20¾"H x 20¼"W x 11¾"D. *CC 1970-7* Combination Umbrella Rack

Jewish Service Needs



STANDING MENORAH CB2895-7

Brass-finish standing menorah 60" high with Star of David in body. Complete with seven flicker-flame bulbs, on-off switch. UPS shippable.



SKULL CAPS CE2112 Traditional Black Yarmelkas, unlined.

unlined. (*minimum order 6 dozen*)



ACKNOWLEDGEMENT CARD CE2116-9

Embossed menorah and Star of David with sentiment in black thermography Quantity pricing available. (*not illustrated*)

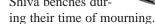
ADDITIONAL JEWISH SERVICE NEEDS CE2118-B


Ladies' Chapel Veils (caps) black. *CE2118-W* Ladies' Chapel Veils (caps) white. *CE2120* Imported Earth from Israel. *CE2122*

Casket cover (Pall with Star of David). Black wool with white Star of David.

SHIVA BENCH CE2125

Providing this bench is essential for Jewish services. Have available for your clients the necessary Shiva benches dur-





Inexpensive wood-grain corrugated carton. Will hold 1,000 lbs. Shipped flat for easy storage.Easy to assemble — no tape or staples needed. UPS shippable. Overall measurements $13\frac{3}{4}$ "w x $10\frac{1}{2}$ "d x $12\frac{1}{2}$ "h. (*minimum order one dozen*)



KADDISH CARDS CE2115

Traditional Kaddish prayer for graveside services and other appropriate

times. May be imprinted with your name.



OF DAVID CC1619

Star of David on adjustable tripod stand. Star of David made of solid walnut wood. Measures 24" at its widest point.

7-DAY STAR OF DAVID CANDLE CE2000

Glass with white Star of David. Available in Ruby or Blue.



DELUXE REGISTER BOOK CE2114

Blue or white heavily-padded cover with gold-embossed candelabra. 30 white vellum

pages. Imprinting available.



SHROUDS


CE1409-MMuslin sets for men.CE1410-FMuslin sets for women.CE1411-MBetter cotton sets for men.CE1412-FBetter cotton sets for women.(minimum order 3 sets)

Crucifixes and Rosaries



CASKET & MEMORIAL CRUCIFIXES — A wide variety of styles and finishes, with designs for virtually every Christian faith. Optional carrying cases available for each crucifix, extra.

Model CC 814 — 13³/" x 8" x 1" (suitable for exterior use) CC814-1 Antique Gold-Plated Finish CC 814-2 Copper Tone Plated Finish CC 814-3 Antique Silver-Plated Finish CC 814-4 Statuary Bronze-Plated Finish Model CE 2518 — 10" tall (interior use only) CE 2518-1 Gold-Plated Brass Cross - Bronze Corpus CE 2518-2 Gold-Plated Brass Cross - Copper-Tone Corpus CE 2518-3 Nickel-Plated Brass Cross - Silver Oxide Corpus Model RCE 2382 — 10" tall (interior use only) RCE 2382-1 Gold-Plated Brass Cross - Bronze Risen Corpus RCE 2382-2 Gold-Plated Brass Cross - Copper-Tone Risen Corpus RCE 2382-3 Nickel-Plated Brass Cross - Silver Oxide Risen Corpus Model CE 2107 — 10" tall (interior use only) CE 2107-J Gold-Plated Cross with Gold Praying Hands CE 2107-3 Nickel-Plated Cross with Silver Praying Hands Model CE 2100 — 10" tall (interior use only) CE 2100-1 Gold-Plated Plain Protestant Cross CE 2100-3 Nickel-Plated Plain Protestant Cross Model CC P814 — 13^{*}/₈" x 8" x 1" (suitable for exterior use) CC P814-1 Antique Gold Plain Cross (no corpus) CC P814-2 Copper-Tone Plain Cross (no corpus) CC P814-3 Antique Silver Plain Cross (no corpus) CC P814-4 Statuary Bronze Plain Cross (no corpus)



HOLY WATER CONTAINERS

Made from solid Brass bar, machined the

- old-fashioned way, and gold-plated. *CE* 7676 Holy Water Container
- *CE 7675* Holy Water Container
- sand holder and case *CE* 7673 Holy Water Sprinkler
- CE 7677 Sand Container (not shown) CE 7676

ROSARIES

CB 150 20" Oval plastic beads, silver-plated quadruple interlock chain, hammered crucifix. Available in Black, Crystal, White, Pink, or Blue (*please specify*).

CE 7675

CE 7673

- *CB 503* 5mm Aurora Borealis beads in soldered link chain 18" long. in Crystal, Solid Black, Blue, Pink, or Jet (*please specify*).
- CB 515 (not shown, similar to CB 503, but larger beads) 7mm
 Aurora Borealis beads, lock-link construction 22½" long.
 In Crystal, Blue, Pink, or Jet (please specify).
- *CB83010* 3½" x 2½" zipper-top Rosary Case Available Black or White (*please specify*).











MEMORIAL ALTAR

Now you can have the appropriate setting when a memorial service is requested with the urn present. The altar is made of easy-care laminated Formica[®] in an assortment of wood grain finishes. Decorated with metal Laurel Wreath in a Bronze finish. Optional solid Bronze candlesticks complete the altar. The altar may also be used as an infant casket bier. 32" high x 42" wide x 22" deep at the top. Base measures 24" wide x 16" deep. As shown with Walnut grain Formica, optional candlesticks and model *CBU336* Sarcophagus Solid Bronze Urn. Also available in Oak, Maple or White formica; and genuine Oak, Walnut, or Cherry wood veneer. Also available without wreath.

CB 4590	Memorial Altar,
	Walnut grain Formica finish
CB 4590 SF	Memorial Altar, premium Formica finish (Oak, Maple or
	White Formica - specify choice)
CB 4590 SWV	Memorial Altar, genuine wood veneer finish (Oak, Walnut,
	or Cherry wood - specify choice)
CE 451-CS	Optional Solid Bronze Candlesticks
CE 5031-6	1½"x9" Olivaxine Candles (18/case)
CE 451-CS	Memorial Altar, genuine wood veneer finish (Oak, Walnut, or Cherry wood - specify choice) Optional Solid Bronze Candlesticks

COMBINATION PORTABLE REGISTER STAND/URN DISPLAY

CC 8010	Portable Register Stand
CC 8020	Drape
CC 8030	Wire Easel Frame Holder
CC 8040	Carrying Case
CC 8050	Complete Set (all above listed items)











CC 642-CSolid Cherry Memorial Display TrayCC 643-OSolid Oak Memorial Display TrayCC 644-PPlastic Laminate Memorial Display Tray

MEMORIAL DISPLAY TRAY

Introducing the New Memorial Display Tray. Accomodates any church truck for a memorial or full church service. Easily adjustable arms are provided to handle small cremation urns and baby caskets from stillborn up to 24". Side rails make lifting easy for pallbearers. 3 styles are offered. Plastic laminate, solid cherry wood or oak wood. The tray has brass trim and an upholstered top with your choice of a standard fabric. Overall dimensions: 43"L x 28"W x 9½"H. Easily fits into any hearse.

Cemetery Needs

CE XL-8



PORTABLE REGISTER STAND

Your choice of two popular, truly portable register/lectern stands. Both are made of Gold anodized aluminum, and are suitable for outdoor use.

CE WG-7

Folding Portable Register Stand - folds flat for convenient storage

CE WG-7-CASE Carrying Case for above CE XL-8

Adjustable-height Portable Register Stand — folds in compact case CE XL-8-CASE

Carrying Case for above

ALUMINUM GRAVE BOARDS

Eliminate warping, dry rot, rusting and cracking by using these lightweight, durable aluminum grave boards. Each 14" x 10' graveboard weighs only 55 lbs, but will support well over half a ton, so one workman can handle the entire setup. CD 33GB 514 Set of 2 Aluminum Grave Boards



"X-TENSO" ACCORDION SEATING **SYSTEM**

> Maximum versatility, easy set-up and minimal storage char-

method of offering convenient seating almost anywhere. Available in increments of two to six seats, the all-alu-

minum construction and unique accordion design provide problem-free opening, arranging, closing, transporting and storage.

Non-tilt design and rustproof telescopic leg action provide stable, self-leveling seating. Seats and backs are made of durable woven forest green polyester.

CD 3300902	Two-chair accordion seating system
CD 3300903	Three-chair accordion seating system
CD 3300904	Four-chair accordion seating system
CD 3300905	Five-chair accordion seating system
CD 3300906	Six-chair accordion seating system
CD 3300CC1	2-4 chair carrying case
CD 3300CC2	5-6 chair carrying case



Optional carrying case makes transporting folded sets particularly convenient.



CEMETERY POLE REGISTER DISPLAY

Eliminate the unprofessional practice of signing a register on stones, car hoods or the back of a visitor. Professional register display easily attaches securely to a steel or aluminum tent pole in just seconds. Made of solid wood with weather-resistant finish and zinc-plated rustproof frame.

CE EP 101 CE EP 103 CE EP 102

Deluxe model, Oak, with firm's name imprint Utility model, Oak, (no imprint) Utility model, Pine, (no imprint)

"LECTRAY" COMBINATION LECTERN AND COMMITTAL TRAY



Converts to stand or urn committal tray.

Operating and Dressing Tables

HYDRAULIC OPERATING TABLE

Hydraulic controls make adjustments easy on this operating table. Tilting and height adjustments are accomplished simply with a conveniently located foot petal.



Height and tilt are easily adjusted with handy foot pedals.

Either end can be adjusted from 29½" to 37½" high, for easy preparation from either a standing or sitting position. The convex table top allows fluids to drain away from the body, and an extra-deep trough around the perimeter eliminates the need for splash guards. A drain in the center of the foot end quickly eliminates fluids from the table. All four 8" swivel wheels

lock with a single foot pedal. Stainless steel for easy maintenance; solid surface base has no crevices where liquids can coagulate. 80" long x 30" wide. Holds up to 600 lbs.

CE101-H

Hydraulic Operating Table

MULTI-POSITION HEAD BLOCK



With six curvatures — from hyperbolic to parabolic to elevated — this product gives an amazing range of control over different sizes of head at different elevations. Made of a lightweight space-age materials, the head block is covered with a chemically resistant plastic which isn't damaged by rinsing with solvents or cleaners, so it can be re-used and pass OSHA protocols for cleanliness. *CE 10121-BLK* Multi-Position Head Block

UTILITY CART

Durable chassis frame with protective bumpers on legs and handles. Ideal for constant usage with light-to-moderate



loads. Available in 200 lb. and 400 lb. capacities. Features three 15½" x 24" shelves. 1" lip on three sides of top and middle shelves. All-rubber swivel casters standard. Can ship via UPS. *CELS311* 200 lb. capacity 16¼"W x 27½"L x 32½"H *CELS411* 400 lb. capacity 16¾"W x 27½"L x 33¾"H

All four

wheels lock with the use

of a single

foot pedal.

BASIC OPERATING TABLE

Similar to table at right, but does not fold for storage. Requires easy assembly. *CE103* Basic Operating Table

FOLDING DRESSING TABLE

Unfolds quickly and stores compactly. Two-piece laminated plastic top resists scratches and stains and can be cleaned in seconds. Four 7" swivel wheels are equipped with locks. Available with wood grain or grey top (please specify). *CE 34* Folding Dressing Table



Folds to only 13'' thick when not in use. FOLDING OPERATING TABLE

Ideal for embalming, dressing and transfer, particularly where space is at a premium. The table folds flat for storage when not in use — it stands on end and can fit easily in a closet or behind a door. Each end of the table is independently

adjustable from $32\frac{1}{2}$ " to $38\frac{1}{2}$ " high, using an exclusive one-hand

release. Table has a stainless steel top with convex surface, tubular steel frame & lockable 7" ball-bearing wheels. Drain is in center of foot end. 80" long x 30" wide. Holds up to 600 lbs.

CE102 Folding Operating Table



Trucks and Roller Systems

DUAL-DUTY TRUCK

FIRST CALL POUCH

bottom, this pouch

includes a full-length brass zip-

per. The pouch is secured by snap fastener tabs and features

full-expansion restraint strap slots and polyurethane-coated

cots and stretchers approximately 75"x23". Available in

black, burgundy or grey leatherette; and burgundy, blue or

nylon fabric lining. Fits One-Man[®] cots, standard ambulance

Complete with

Works equally well as a showroom or utility truck. Its polished aluminum frame is exceptionally strong and will look like new for years with minimal maintenance.

Rubber tips hold caskets or rough boxes firmly in place. Five-inch, ball-bearing wheels roll over obstacles with ease. 47" long, 22" wide, 21" high. Holds up to 600 lbs.

CE 110 Dual-Duty Truck



SHOWROOM TRUCK

The extra-long and wide wheelbase of this truck provides exceptional stability and performs equally well as a utility truck. The strong aluminum frame will keep its high polish for years with a minimum of maintenance. Rubber tips hold



caskets or rough boxes firmly in place. Five-inch, ball-bearing wheels roll over obstacles with ease. 47"L x 22"W x 21"H Holds up to 600 lbs. *CE 112* Showroom Truck

Caskets are supported firmly on the showroom truck's rubber tips.

BIER PINS

Securely holds caskets in place CE 576 Bier Pin Complete Set CE 577-A Adjustable Bier Pin CE 577-S Stationary Bier Pin



ROLLER SYSTEM

mately 76" x 20".

CE 320

grey pinstripe Herculon®.

FIRST CALL COVER

CE 335

First Call Pouch

The slip-over styling of this cover fits cots on page 67. Secured by elastic,

Cot Cover

the cover is reversible end-to-end. Available in

black, burgundy or grey leatherette; and burgundy,

blue or grey pinstripe Herculon®. Fits cots approxi-

Now any stock extended vehicle can carry all your needs. The only modification needed is removal of the bier pins. Mounts to the floor, and can also be used to carry a cot. Accommodates caskets, cots and most airtrays. With the wide range of products it can carry, you can rest easy knowing that you do not have to remove or add a product from your vehicle for it to be ready to use. Includes two restraint straps to hold cots securely. 89¼" long, 24" wide, 2"thick. Holds up to 1,000 lbs. *CE 156* Roller System



Mortuary Cots

PATIENT TRANSFER BOARD

An easy and safe way to move bodies from one surface to another, this patient transfer board is made of white plastic with a friction-free surface to allow easy placement under the body.

CC1772W I CC1773

Patient Transfer Board Optional Body Harness & Pull Strap Set



End section folds, shortening the cot by 15" to improve maneuverability.

FIRST CALL COT

A very maneuverable cot, with folding end that shortens the cot by 15", and tapered head section that makes tight corners and narrow doorways easier to navigate. Also allows easy access to the body. Multi-level undercarriage provides

flexibility in retrieval. Loading-end wheels can be locked when necessary. Comes with a 1" thick burgundy mattress and two burgundy restraints. 78 ${}^{3}_{4}$ " long, 22" wide, 33 ${}^{1}_{2}$ " high, folds to minimum height of 9". Maximum load 400 lbs. *CE 27-1* First Call Cot



MULTI-LEVEL, ONE-MAN

MORTUARY COT

CE 24

Designed to allow one person to perform retrieval.

Special release levers allow a single operator to

portable stretcher to lie evenly in place. Comes

mum height, folds to minimum height of 9^{1}_{4} ".

Multi-Level Cot

complete with one-inch burgundy mattress and two five-foot-long, two-piece, burgundy quick-release

restraining straps.77" long, 2012" wide, 3214" maxi-

Loading height 23" - 26". Maximum load 400 lbs.

CE 24-H Same as above, but with loading height

27" - 31" for high-floor coaches

raise and lower the cot without having to support the full weight of the cot and body. Legs unfold and lock automatically when unloading the cot, then fold back quickly when the cot is loaded back into the vehicle. In tight areas, the cot doubles as a highly-maneuverable, two-wheeled stretcher when the undercarriage is folded and locked. It slides down stairs easily in this position with built-in stair glides. The foot rest assists with going down stairs. The multi-level feature allows the body to be moved easily from bed to cot. The cot also allows a

24-MINI MAXX MULTI-LEVEL FIRST CALL COT

The 24-MiniMAXX combines the best of Ferno's 24-series cots into one package. It has a narrow bed surface which allows two 24-MiniMAXX cots to be transported side-by-side in the rear of most removal vehicles. The 24-MiniMAXX has an impressive 1000 lb. load capacity, independent locking legs, multi-level height adjustment, six inch wheels with locks, and a stylish gloss black powder-coated frame. Comes standard with a one-inch mattress and two seven-foot restraints. Weight: 73lbs. 77" long, 22 ³/₄"" wide, 39" maximum height, 14" minimum height.

Loading Height: Minimum: 24"; Maximum: 26" *CE 24 MINIMAXX* 24-MiniMAXX First Call Cot

BODY IDENTIFICATION TAGS

Finished tags are totally waterproof and smudgeproof. Kits consist of 100 Laminating pouches, 100 write-on or typeon cards, and 100 one-way nylon ties. *CB 25* Body ID tag kit *CN 6000* 10" Laminator (*not shown*)

67

Casket Lifters and Transport Trucks



One person can easily roll this lifter under a showroom truck, church truck or bier, and raise the casket by simply pushing down on the lifter's handle. You can then wheel the casket throughout your facility and set it on a different church truck, showroom truck or bier. 24" wide, length adjustable from 44" to 78". Height adjusts from 18" to 26", with 3³/₄" lift. Holds up to 800 lbs. Rolls on four heavy-duty 4" swivel ball-bearing casters. Shippable at low UPS rates.

CB6320-ND-2 Sampson "One Man" casket lifter and Transport Truck

COLLAPSIBLE CHURCH TRUCK

Made of a strong, rectangular aluminum tube, this truck features a protective anodized finish that keeps the truck looking bright and shiny-new as well as making it easy to clean. The stable X-frame undercarriage and rubber rests help to secure the casket. Six-inch rubber tires roll easily over carpet, sills and other obstacles with quiet dignity. When moved without a casket, a special built-in handle allows the truck to be pushed, pulled or carried without the attendant having to bend over. The truck locks in four positions allowing a wide range of casket sizes to be displayed with one truck. The additional length also increases stability and makes an attractive appearance. Available in silver, bronze, blue-grey or gold finish (*please specify*). Maximum length 61¼", folds to 6¼" long. Maximum load 1,000 lbs. Optional decorative drapes & frame available.

CE 87 Collapsible Church Truck

CE 87-870 Optional Black Vinyl Church Truck Storage Cover protects collapsible church truck when not in use



"ONE MAN" CASKET LIFT SUPPORTS

Improved casket lifts are designed to allow one person to lift the heaviest casket off a showroom truck and onto a bier



or church truck with ease. Simply lift the bar and the lift will rise from 18" to 24". When in raised position, lift support will automatically lock into place. Lifts up to 600 lbs. without strain.

CB4900-2

Set of 2 Casket Lift Supports



TITAN BODY LIFTER

Our lowest-cost body lifter. Lift capacity 400 lbs. All-steel construction. Will glide through a standard doorway with body suspended. Enamel finish. Comes with four 2" washable nylon web straps which adjust to girth of body. Straps have same features of heavier units. Wand at end of straps for easy use. Body carriage is 48" long. Lifts from floor to 38" high. Standard base 34" wide x 26" deep. Maximum height is 67". Five 4" swivel rubber casters. Comes with one year guarantee. *CB3465* Titan Body Lifter complete with

Titan Body Lifter complete with four body straps

Body and Casket Lifters

Our heaviest-duty lifter Lifts a casket or a body Lifts up to 1000 lbs. All done by one person!

SAMPSON "ONE MAN" HYDRAULIC BODY AND CASKET LIFTER

CB7760SQ

Extra heavy-duty casket and body lifter will easily handle up to 1000 lbs. With its nine 4" swivel casters, you maneuver this body lifter through a doorway with ease. Features new adjustable body carriage. This allows you to adjust all 4 body straps easily to accommodate any body from head to toe. Comes with four 2" adjustable washable nylon web body straps, which adjust to the girth of any body. The two straps that go under the body are attached to a wand – just slip the wand under the body and the straps follow with ease. Two 2" nylon web straps are also included for lifting caskets. Heavy-duty hydraulic jack will lift the heaviest body from floor to cart or table with virtually no effort. Extra sturdy, all steel square tubular construction with durable powder-coat finish. 1 year guarantee.

CB7760SQ

Sampson Hydraulic Body & Casket Lifter, with four adjustable body straps and two casket straps

	SAMPSON	TITAN
ITEM NO.	CB7760SQ	CB3465
LOAD CAPACITY	1000 lbs.	400 lbs.
4" SWIVEL WHEELS	9	5
BASE WIDTH	39.75"	34.0"
BASE DEPTH	33.25"	33.0"
FLOOR CLEARANCE	6.5"	6.5"
BOOM BAR HIGH	72"	76"
BOOM BAR LOW	31"	28"
BODY CARRIAGE WIDTH	37"- 62"	48"
BODY STRAPS	4	4
CASKET STRAPS	2	none
APPROX. SHPPING WGT.	190 lbs	150 lbs.



NEW ADJUSTABLE BODY CARRIAGE Inner hangers adjust from 4" to 31" Outer hanger adjust from 37" to 62"



ADJUSTABLE BODY STRAPS WITH HARDWARE CB 5404-4

Set of four extra adjustable body straps, with hardware. 2 BODY straps which adjust from 36"- 66"; 1 HEAD END strap which adjusts from 26"- 52"; 1 FOOT END strap which adjusts from 30"- 60". **CB 5404-4** Adjustable Body Straps Set



CASKET STRAPS WITH HARDWARE CB 5202-2

Set of 2 Casket Straps which adjust up to 95" CB 5202-2 Adjustable Casket Straps Set

stur

aller-

apel

chapel

82 Whapel

ch & Whapel

nurch & Whapel

Church & Chapel

Thursh & Chapel

acturen & anar

Whurth & Whapel

Church & Chapel

aturch & atlastel

athurth & athapel

ethurth & Chapel

achurch & allapel

a turch & a trapel

Church & Chapel

a thurs

atunch & anor

athurth & athapel

aturch & attacked

Thursty & Thatel

aturch & atlastel

athurth & athefel

a purch & a papel

Thurth & Thapel

aturen & atapel

a thursday or

athurth & at

ethurth &

aturch

artiv

